

2025 CATALOG



R O W E R TREADMILL MINI CYCLE ELLIPTICAL SPINNING BIKE MAGNETIC BIKE RECUMBENT BIKE INVERSION TABLE













CONTENTS

MOTORIZED TREADMILL	2
MAGNETIC BIKE & RECUMBENT & ELLIPTICAL	14
ROWER	28
STRENGTH TRAINER	33
OXY CYCLE	36
INVERSION TABLE	41
SPINNING BIKE	47
MAGNETIC & MANUAL TREADMILL	52

TEOS Programmable Motorized Treadmill

Product Size:

Product Dimensions: L x W x H (cm): 163 x 88 x 147
Folded Dimensions: L x W x H (cm): 104 x 88 x 147

• DC Motor Duty: 3.0 HP (Continue); 4.0 HP (Peak) (AC Motor Available)

Speed Range: 1.0~20.0 Km/H
Voltage: 220 Volt (110V Available)
Running Surface: 130 L x 50 W (cm)
15-Level Power Incline

15-Level Power Incline
 Ergonomic Design Handlebars For Comfortable Hand Position
 Manual Fold Up With Hydraulic Folding System
 The Running Deck With Shock Absorption Technology Reduces The Impact On Your Joints When Running
 The Treadmill Is Equipped With A 5-Layer Running Belt For Maximum Comfort And Safety while Running
 Innovative Self-lubricating Running Belt System
 Built-in Transport Wheels For Easy Transport And Storage
 The Maximum Weight Capacity For This Treadmill Is 130 kg

Computer:

 4 LED Display Windows On The Computer Console With 1 Smart LCD Display Control Knob
 Use The Scroll Wheels To Easily Adjust The Speed And Incline During Your Workout

 Experience Time Speed Distance Calories, And Incline

Functions: Time, Speed, Distance, Calories, And Incline

3 Computer Workout Goal Settings: Time, Distance, And Calories Burned

S computer Workout Goal Settings. Time, Distance, And Calones Burn
 Program: 20 Pre-set Programs
 The Blue Outer Ring Ambient Light On The Control Knob Represents Running Speeds of 1.0-7.9 Km/H On The Speed Setting
 The Green Outer Ring Ambient Light On The Control Knob Represents Running Speeds of 8.0-11.9 Km/H On The Speed Setting

The Yellow-Green Outer Ring Ambient Light On The Control Knob Represents Running Speeds of 12.0-15.9 Km/H On The Speed Setting
 The Red Outer Ring Ambient Light On The Control Knob Represents Running Speeds of 16.0-20.0 Km/H On The Speed Setting
 Built-in 360° Mobile Device Holder
 Accessory and Bottle Holders Are Positioned To Store Your Makila Day

Accessory and Bottle Holders Are Positioned To Store Your Mobile Devices, Water Bottle, And More

• USB Charging Ports (Type-A And Type-C): Charge Your Mobile Devices (Cables Not Included) As You Workout
• Audio Speaker System Included (Wireless Connection For Mobile Devices)
• Virtual Running: FITHOME, Kinomap, And Zwift





Use The Scroll Wheels To Easily Adjust The Speed And Incline During Your Workout.

Optional



This Wireless Heart Rate Monitor Armband Can Track Your Heart Rate By Connecting It Via Wireless To Your Treadmill.



Easy To Use The Wireless Heart Rate Monitor Armband, Simply Power It On And It Will Automatically Connect With The Treadmill Via Wireless.



App Store Google Play



APHRODITE

Programmable Motorized Treadmill

Product Size:

- Set Up Dimension: L x W x H (cm): 184 x 76 x 138
- Fold Up Dimension: L x W x H (cm):107 x 76 x 156

Features:

- Motor Duty: 2.5 HP (Continue); 3.5 HP (Peak)
 Speed Range: 1.0~18.0 Km/Hr
 Voltage: 220 Volt (110V Available)

- 4 Anti-Shock Rubber Cushions And 2 Air Cushions Throughout The Deck Support System For Maximum Impact Absorption
- Instant Speed And Incline Buttons On Both Sides Of the Handlebar
- The Maximum Weight Capacity For This Treadmill Is 130 kg
- Manual Fold Up With Hydraulic Folding System
- 15-Level Power Incline
- None Impact Cushion Deck
- Built-in Transport Wheels For Easy Transport And Storage
- Running Surface: 140 L x 48 W (cm)

- Computer:
 4 LED Display Windows
- Functions: Time, Speed, Distance, Calories, Incline And Pulse
- 3 Computer Workout Goal Settings: Time, Distance And Calories Burned
- 64 Computer Pre-set Workout Programs
- Accessory/Cup Holders Are Positioned To Store Your Mobile Devices, Water Bottle And More
- Audio Speaker System Included (Wireless Connection For Mobile Devices)
- 3 Instant Speed Buttons (3, 6, 9)
- 3 Instant Incline Buttons (3, 6, 9)
 3 User Setting Programs, And 1 Body Fat Ratio
- Optional: Virtual Run: FitShow

Construction:

• Sturdy And Square Iron Pipes Construction









ITEM # 99020

Programmable Motorized Treadmill

Product Size:

- Set Up Dimension: L x W x H (cm): 182.5 x 86 x 156.5
- Fold Up Dimension: L x W x H (cm):130 x 86 x 156.5

Features:

- DC Motor Duty: 3.0 HP(Continue); 4.5 HP (Peak)(AC Motor Available)
 Speed Range: 1.0~18.0 Km/Hr
 Voltage: 220 Volt (110V Available)

- Commercial Sized Running Belt
- Running Surface: 140 L x 53.5 W (cm)
- 20-Level Power Incline
- Hand Pulse Sensors On The Crossbar With Ergonomic Design For
- Comfortable Hand Position

 Manual Fold Up With Hydraulic Folding System

 The Running Deck With Shock Absorption Technology Reduces The Impact On Your Joints When Running
- Built-in Transport Wheels For Easy Transport And Storage
- The Maximum Weight Capacity For This Treadmill Is 140 kg

Computer:

- 7 LED Display Windows And 1 LED Display Control Knob
 Functions: Time, Speed, Distance, Calories, Incline, And Heart Rate
- 3 Computer Workout Goal Settings: Time, Distance, And Calories Burned
- 20 Computer Pre-set Workout Programs
- 3 User Setting Programs And 1 Body Fat Ratio Program
 4 Instant Speed Buttons (3, 6, 9, 12)
- 4 Instant Incline Buttons (3, 6, 9, 12)
- Built-in Mobile Device Holder
- Accessory/Cup Holders Are Positioned To Store Your Mobile Devices, Water Bottle, And More
- Optional: Audio Speaker System (Wireless Connection For Mobile Devices)
- Virtual Kun: Fitshow, Kinomap, And Zwift

Construction:

- Thick PU Handrails
- Sturdy And Square Iron Pipes Construction Provide Secure Stability And Durability
- Aluminum Side Rails Protect The Running Desk And Provide Maximum Strength

Shipping

- 40' Q'ty: 60 Units
- FOB Port: Xiamen, China













SAVITAR

Programmable Motorized Treadmill

Product Size:

• Set Up Dimension: L x W x H (cm): 171 x 84 x 138 • Fold Up Dimension: L x W x H (cm):111 x 84 x 149

Features:

Motor Duty: 2.5HP (Continue); 3.5HP (Peak)

• Speed Range: 1.0~20 Km/Hr • Incline: 15-Level Power Incline • Voltage: 220 Volt (110V Available) • Manual Fold Up; W/ Gas Assist

Build in Transport Wheels For Easy Storage

• Running Surface: L130cm x W48cm

• The Maximum Weight Capacity For This Product Is 120 kg

Computer:

• One Large 7" LCD Screen Display w/Blue Back Light

With Fan and Cup Holder

• Functions: Time, Speed, Distance, Calories and Pulse

• Programs: Manual and 12 Pre-set Programs

• 3 Instant Speed Buttons: 6, 12 and 18 km

• 3 Instant Incline Buttons: 2, 4, and 8-Level

• Speakers Included (MP3 Jack & USB Connection & SD Card)

• Built-in Tablet/Pad Shelf/Holders and Cup Holder

• Optional: Virtual Run: FitShow, KinoMap, And Zwift

Shipping:

• 40' Q'TY: 84 Units • FOB Port: Ningbo, China • Net Weight: 69 kgs













ITEM #97085

XERXES PRO

Programmable Motorized Treadmill

Product Size:

• Set Up Dimension: L x W x H (cm): 160 x 76 x 130 • Fold Up Dimension: L x W x H (cm): 85 x 76 x 142.5

Features:

Motor Duty:1.5HP (Continue); 3.0HP (Peak)

• Speed Range: 1.0~16 Km/Hr • Incline: 15-Level Power Incline

• Voltage: 220 Volt (110V Available)

Manual Fold Up With Hydraulic Folding System

• Instant Speed And Incline Buttons On Both Sides Of The Handlebar

• 4 Anti-Shock Rubber Cushions Throughout The Deck Support System For Maximum Impact Absorption

None Impact Cushion Deck

• Built-in Lifting Handle That Simply Lift And Roll the Treadmill on Its Transport Wheels

Built-in Transport Wheels For Easy Transport And Storage

• The Maximum Weight Capacity For This Product Is 120 kg

Running Surface: L 126 cm x W 45 cm

Computer:

• Large LCD Display Window With Blue Backlit Screen

• Functions: Time, Speed, Distance, Calories, Incline, And Pulse

• 3 Goal Settings: Time, Distance, And Calories

Programs: 12 Pre-set Workout Programs

• 4 Instant Speed Buttons (3, 6, 9, 12)

• 4 Instant Incline Buttons (2, 4, 8, 12)

• Audio Speaker System Included (MP3 AUX Input Jack, USB Port, And SD Card Slot)

• Bottles And Tablet Holder Are Available For Your Convenient

• Optional: Virtual Run: FitShow And KinoMap

Construction:

 Tubular Iron Pipes Construction Provide Secure Stability And Durability

Shipping:

• 40' Q'TY: 126 Units • FOB Port: Ningbo, China

Net Weight: 57 kgs











AMYRTEE Programmable Motorized Treadmill

Product Size:

- Product Dimensions: L x W x H (cm): 133.5 x 73.5 x 133
 Folded Dimensions: L x W x H (cm): 78.5 x 73.5 x 133

- BrushLess DC Motor: BLDC Motor Will Not Have a Brush Causing Sparkle While Turning, Resulting in Lower Friction, Temperature Rises and Maintenance Demand
- BLDC Motor: 1.5 HP (Continue); 2.0 HP (Peak)
 Speed Range: 1.0~16.0 Km/Hr
 Voltage: 220 V or 110V
 Running Surface: 120 L x 46.5 W (cm)

- 3-Level Manual Incline
- Contact HR on Foam Padded Handlebar With Ergonomic Design
- Hydraulic Folding System
 8 Anti-Shock Rubber Cushions Throughout The Deck Support System For Maximum Impact Absorption
- Quick Adjust Speed and On/Off Buttons On Both Sides of Handlebar
 None Impact Cushion Deck
- Adjustable Levelers For Uneven Floors
- Built-in Transport Wheels For Easy Transport And Storage
- Maximum User Weight:110kg

Computer:

- Extra Large LCD Monitor Displays Time, Speed, Distance, Calories, And Pulse
- 3 Goals Setting: Time, Distance, And Calories
- Multi View-Angel Adjust Console15 Pre-set Workout Programs

- 8 Instant Speed Buttons (2, 4, 6, 8, 10, 12)
 Bottles and Tablet Holder Are Available for Your Convenient
 Optional: Virtual Run: FitShow, Zwift & KinoMap

Construction:

• Hidden Design BLDC Motor Makes The Treadmill More Elegant

- Shipping:
 40' HQ: 270 Units
- FOB Port: Xiamen, China
- Net Weight: 46.1 kgs





The Console Can Be Folded Horizontally, You Can Place A Laptop On It.



BLDC Motor Have Less Friction and Inertia While Working, Resulting Smaller Noise Compare to Traditional DC Motor











TOP IV WALK

SMART PAD Treadmill

Product Size:

Product Size: L x W x H (cm): 146 x 66 x 109

• Folded Dimensions: L x W x H (cm): 162.5 x 66 x 14.5

Features:

• Motor Duty: 1.25 HP (Continue); 1.5 HP (Peak)

• Speed Range: 1.0~14.0 Km/Hr (Handrail Up Running Mode) 1.0~6.0 Km/Hr (Handrail Down Walking Mode)

• Voltage: 220 Volt (110V Available)

Running Surface: 120 L x 43 W (cm)

• Knobs For Folding The Handrail Up And Down, Making Fold Adjustments Simple And Fast

• When The Handrail Is Lowered, the treadmill Can Be Placed Beneath A Desk, Allowing You To Work While Walking

Equipped With A Remote Control For Convenient Adjustments

• Compact Size Allows The Treadmill To Be Stored Under A Sofa Or Bed

• 2-Level Manual Incline (Front)

None Impact Cushion Deck

• Built-in Transport Wheels For Easy Moving And Storage

• Maximum Weight Capacity: 110 kg

Computer:

• 4 LED Display Windows On The Motor Cover

• Functions: Time, Speed, Distance, And, Calories Burned

• 3 Computer Workout Goal Settings: Time, Distance, And Calories Burned

• Program: 6 Pre-set Programs

• Handrail Down Walking Mode: Innovative Handrail Down Walking Mode With A Maximum Walking Speed Of 6 KPH To Ensure User Safety

• Audio System: Built-in Audio Speaker System (Wireless Connection For Mobile Devices)

• Tablet Holder Is Available For Your Convenient

• Virtual Running: Compatible With Fitshow, Kinomap, And Zwift Apps

Construction:

• Tubular Iron Pipes Construction Provide Secure Stability And Durability

Shipping:

• 40' HQ: 387 Units

• FOB Port: Ningbo, China

Net Weight: 26 kgs



ITEM #97041

PIONEERS

Programmable Motorized Treadmill

Product Size:

• Product Dimensions: L x W x H (cm): 84 x 69 x 132 • Folded Dimensions: L x W x H (cm): 103.5 x 69 x 132

Features:

• DC Motor Duty: 1.25 HP (Continue); 3.0 HP (Peak) (AC Motor Available)

Speed Range: 0.8~12.0 Km/Hr • Voltage: 220 Volt (110V Available) • Running Surface: 120 L x 42 W (cm)

• 15-Level Power Incline

• Foam Padded Handlebars With Hand Pulse Sensors For Comfortable Hand Position

• Instant Speed And Incline Buttons On Both Sides Of the Handlebar

Manual Fold Up With Hydraulic Folding System

• The Running Deck With Shock Absorption Technology Reduces The Impact On Your Joints When Running

Built-in Transport Wheels For Easy Transport And Storage
The Maximum Weight Capacity For This Treadmill Is 100 kg

Computer:

• 5 LED Display Windows With An 8-Level Program Modes Color Touch Screen Panel Computer Console

• Functions: Time, Speed, Distance, Calories, Incline, And Pulse

• 3 Computer Workout Goal Settings: Time, Distance, And Calories Burned

• Programs: 1 Manual Program, 15 Computer Pre-set Workout Programs, 8-Level Program Modes, 3 User Setting Programs, And 1 Body Fat Ratio Program

3 Instant Speed Buttons (2 km/h, 5 km/h, 8 km/h)
3 Instant Incline Buttons (3-Level, 6-Level, 9-Level)

• Built-in Mobile Device And Water Bottle Holders

Optional:

• USB Charging Port: Charge Your Mobile Devices (Cable Not Included) As You Workout

Audio Speaker System (Wireless Connection For Mobile

Virtual Running: Fitshow, Kinomap, And Zwift

Construction:

• The Sturdy And Square Steel Pipes Construction Provide Secure Stability And Durability

 Steel Side Rails Protect The Running Desk And Provide Maximum Strength

Shipping:













DOUBLE-FOLD

Motorized Treadmill

Product Size:

- Set Up Dimension: L x W x H (cm): 145 x 78 x 112.5
- Fold Up Dimension: L x W x H (cm): 98 x 78 x 17

Features:

- Motor Duty: 1.5 HP (Continuous); 2.5 HP (Peak)
- Speed Range:
 - 1.0~10.0 Km/H (Handrail Post Up Running Mode) 1.0~6.0 Km/H (Handrail Post Down - Walking Mode)
- Voltage: 220 Volt (110V Available)
- Running Surface: 120 L x 45 W (cm)
- The Double-folding Running Deck Compact Design Saves Space By Allowing The Treadmill To Be Stored Under A Sofa Or Bed
- Knobs For Folding The Handrail Posts Up And Down, Making Fold Adjustments Simple And Fast
- Quick-release Handrail Locking Mechanism For Easy Height
- When The Handrail Posts Are Lowered, The Treadmill Can Be Placed Beneath A Desk, Allowing You To Work While Walking
- Equipped With A Remote Control For Convenient Adjustments
- None-impact Cushion Deck For Enhanced Shock Absorption And Joint Protection
- Built-in Transport Wheels For Easy Movement And Storage
- Maximum Weight Capacity: 120 kg

Computer:

- An LED Display Window On The Motor Cover
- Functions: Time, Speed, Distance, Step, And Calories
- Three Goal Settings: Time, Distance, And Calories Burned
- Tablet Holder Is Available For Your Convenient

Construction:

• Robust Handrail Posts And Running Deck Construction Provide Secure Stability And Durability

Shipping

• 40' HQ: 405 Units



ITEM # 97360

DOUBLE-FOLD

Motorized Treadmill

Product Size:

- Set Up Dimension: L x W x H (cm): 128 x 67 x 135
- Fold Up Dimension: L x W x H (cm): 79 x 67 x 17

- Motor Duty: 1.25 HP (Continues); 2.5 HP (Peak)
- Speed Range: 1.0~8.0 Km/H (Running Mode) 1.0~6.0 Km/H (Walking Mode)
- Voltage: 220 Volt (110V Available)
- Running Surface: 107 L x 40 W (cm)
- The Double-folding Running Deck Compact Design Saves Space By Allowing The Treadmill To Be Stored Upright Against A Wall Or Under A Sofa Or Bed
- Knobs For Folding The Handrail Posts Up And Down, Making Fold Adjustments Simple And Fast
- Quick-release Handrail Locking Mechanism For Easy Height Adjustment
- When The Handrail Posts Are Lowered, The Treadmill Can Be Placed Beneath A Desk, Allowing You To Work While Walking
- Equipped With A Remote Control For Convenient Adjustments
- None-impact Cushion Deck For Enhanced Shock Absorption And Joint Protection
- Built-in Transport Wheels For Easy Movement And Storage
- Maximum Weight Capacity: 120 kg

Computer:

- An LED Display Window On The Motor Cover
- Functions: Time, Speed, Distance, And, Calories Burned
- Three Computer Workout Goal Settings: Time, Distance, And Calories Burned
- Program: 12 Pre-set Programs
- Tablet Holder Is Available For Your Convenient
- Optional: Virtual Running: Compatible With Fitshow And Zwift Apps

Construction:

• Robust Handrail Posts And Running Deck Construction Provide Secure Stability And Durability

Shipping











SOLOMON

Programmable Motorized Treadmill

Product Size:

- Set Up Dimension: L x W x H (cm): 156 x 72 x 133
- Fold Up Dimension: L x W x H (cm): 80 x 72 x 133.5

- BrushLess DC Motor: BLDC Motor Will Not Have A Brush Causing Sparkle While Turning, Resulting In Lower Friction, Temperature Rises, And Maintenance Demand
- BLDC Motor: 1.5 HP (Continue); 2.5 HP (Peak)
 Speed Range: 1.0~16.0 Km/Hr
 Voltage: 220 Volt (110V Available)
 Running Surface: 120 L x 45 W (cm)

- 3-Level Manual Incline
- Foam Padded Handlebar With Pulse Grip For Comfortable Hand Position
- Instant Start/Stop And Speed Buttons On Both Sides Of the Handlebar
- Manual Fold Up With Hydraulic Folding System
 The Running Deck With Shock Absorption Technology Reduces
 The Impact On Your Joints When Running

 Built in Transport And Stars For Transport
- Built-in Transport Wheels For Easy Transport And Storage
 The Maximum Weight Capacity For This Treadmill Is 110 kg

Computer:

- Large 5" LCD Window With Blue Backlit Screen
- Functions: Time, Speed, Distance, Calories, And Heart Rate
- 3 Computer Workout Goal Settings: Time, Distance, And Calories Burned
- 64 Computer Pre-set Workout Programs Plus 1 Body Fat Ratio Program
- 4 Instant Speed Buttons (3, 6, 9, 12)
- Built-in Mobile Device Holder
- Accessory/Cup Holders Are Positioned To Store Your Mobile Devices, Water Bottle, And More

 • Audio Speaker System (Wireless Connection For Mobile Devices)
- Virtual Run: Kinomap And Zwift

Optional (#97300A):

This Treadmill Can Be Equipped With an Armband Heart Rate Monitor to Replace The Heart Rate Patch on The Handle

Construction:

Sturdy And Square Iron Pipes Construction Provide Secure Stability And Durability

- Shipping40' Q'ty: 223 UnitsFOB Port: Shenzhen, China











ITEM # 97305

SOLOMON PRO

Programmable Motorized Treadmill

Product Size:

- Set Up Dimension: L x W x H (cm): 156 x 72 x 133
- Fold Up Dimension: L x W x H (cm): 80 x 72 x 133.5

Features:

- BrushLess DC Motor: BLDC Motor Will Not Have A Brush Causing Sparkle While Turning, Resulting In Lower Friction, Temperature Rises, And Maintenance Demand
- BLDC Motor: 1.5 HP (Continue); 2.5 HP (Peak)
- Speed Range: 1.0~16.0 Km/Hr
 Voltage: 220 Volt (110V Available)
- Running Surface: 120 L x 45 W (cm)
 15-Level Power Incline
- Foam Padded Handlebar With Pulse Grip For Comfortable Hand Position
- Instant Speed And Incline Buttons On Both Sides Of the Handlebar
- Manual Fold Up With Hydraulic Folding System
- Maridal Fold Op Will Hydraulic Folding System
 The Running Deck With Shock Absorption Technology Reduces The Impact On Your Joints When Running
 Built-in Transport Wheels For Easy Transport And Storage
 The Maximum Weight Capacity For This Treadmill Is 110 kg

Computer:

- Large 5" LCD Window With Blue Backlit Screen
- Functions: Time, Speed, Distance, Calories, Incline, And Heart Rate
- 3 Computer Workout Goal Settings: Time, Distance, And Calories Burned
- 64 Computer Pre-set Workout Programs Plus 1 Body Fat Ratio Program

 3 Instant Speed Buttons (3, 6, 9)
- 3 Instant Incline Buttons (3, 6, 9)
- Built-in Mobile Device Holder
- Accessory/Cup Holders Are Positioned To Store Your Mobile Devices, Water Bottle, And More
- Audio Speaker System (Wireless Connection For Mobile Devices)
- Virtual Kun: Kinomap And Zwift

Optional (#97305A) :

• This Treadmill Can Be Equipped With an Armband Heart Rate Monitor to Replace The Heart Rate Patch on The Handle

Construction:

 Sturdy And Square Iron Pipes Construction Provide Secure Stability And Durability

Shipping

- 40' Q'ty: 223 Units
- FOB Port: Shenzhen, China













AHMOSIS

Programmable Motorized Treadmill

Product Size:

• Set Up Dimension: L x W x H (cm): 126.5 x 62.5 x 117 • Fold Up Dimension: L x W x H (cm): 60 x 62.5 x 117

Features:

• Motor Duty: 1.0 HP (Continue); 1.75 HP (Peak)

• Speed Range: 1.0~10.0 Km/Hr • Voltage: 220 Volt (110V Available) Running Surface: 100 L x 36 W (cm)

• 3-Level Manual Incline

• Manual Fold Up With Hydraulic Folding System

• Foam Padded Handlebar With Pulse Grip For Comfortable Hand Position

• None Impact Cushion Deck

Built-in Transport Wheels For Easy Transport And Storage

• The Maximum Weight Capacity For This Product Is 110 kg

Computer:

• 3" LCD Display Window With Blue Backlit Screen

• Functions: Time, Speed, Distance, Calories, And Pulse

3 Goal Settings: Time, Distance, And Calories

• Programs: 12 Pre-set Workout Programs

• 3 Instant Speed Buttons (3, 5, 7)

• Bottles And Tablet Holder Are Available

Optional:

Audio Speaker System (MP3 AUX Input Jack, USB Port, SD Card Slot, And Wireless Connection For Mobile Devices)

Virtual Run: FitShow, KinoMap, And Zwift

Construction:

 Tubular Iron Pipes Construction Provide Secure Stability And Durability

Shipping:











ITEM # 97033

SMENDES

Programmable Motorized Treadmill With Desk

Product Size:

Product Dimensions: L x W x H (cm): 136 x 67 x 98.5~138.5
 Folded Dimensions: L x W x H (cm): 78 x 67 x 98.5~138.5

Motor Duty: 1.25 HP (Continue); 2.5 HP (Peak)
Speed Range: 1.0~12.0 Km/Hr 1.0~6.0 Km/Hr (Special Child-Mode)

Voltage: 220 Volt (110V Available)
 Running Surface: 107 L x 40 W (cm)
 This Treadmill Comes With A Built-In Desk (Support Your Laptop Or Tablet) That Allows You To Work While Walking
 Innovative Adjustable Height Desk Treadmill Is Suitable For Adults

And Children (User Height Range Of 125 cm To 198 cm) To Meet Various Height Requirements

 The Height Of The Desk Can Be Easily Adjusted Up And Down (Between 87 cm And 127 cm) By Releasing The Quick-Release

Instant Start/Stop And Speed Buttons With Hand Pulse Sensors On Both Sides Of The Handlebar

None Impact Cushion Deck

3-Level Manual Incline

Manual Fold Up With Hydraulic Folding System

Built-in Transport Wheels For Easy Transport And Storage
 The Maximum Weight Capacity For This Treadmill Is 100 kg

Computer:

• 3 LED Display Windows

• Functions: Time, Speed, Distance, Calories, And Heart Rate

3 Computer Workout Goal Settings: Time, Distance, And Calories Burned

64 Computer Pre-set Programs And 1 Body Fat Ratio Program

4 Instant Speed Buttons (2, 3, 5, 6)
Safe Child-Mode Function: With Innovative Child-Mode That Only The Start, Stop, And Speed Control Buttons Are Allowed To Be Used, And The Maximum Running Speed Is 6 KPH To Ensure The Safety Of Children

• Audio Speaker System Included (Wireless Connection For Mobile Devices)

Bottles Ánd Tablet Holder Are Available For Your Convenient

• Virtual Run: Fitshow, Kinomap, Or Zwift

Construction: Tubular Iron Pipes Construction Provide Secure











ACTIVE-TREAD PRO

Programmable Motorized Treadmill

Product Size:

Set Up Dimension: L x W x H (cm): 159 x 71.5 x 128

• Fold Up Dimension: L x W x H (cm): 84 x 71.5 x 142

Features:

Motor Duty: 1.25 HP (Continue); 2.5 HP (Peak)

• Speed Range: 0.8~12 Km/Hr

• Voltage: 220 Volt (110V Available)

Manual Fold Up with Gas Assist

None Impact Cushion Deck

• 3-Level Manual Incline

• Instant Start/Stop & Speed Buttons on Both Sides of Handlebar

• Built-in Transport Wheels for Easy Transport and

• Running Surface: 123 L x 41 W (cm)

Computer:

• Large LCD Display Window with Blue Back Light

• Programs: Manual and 16 Pre-set Programs

• Functions: Time, Speed, Distance, Calories and Pulse

• 5 Instant Speed Buttons (2, 4, 6, 8, 10)

• Speakers Included (MP3 Jack, USB and SD Card)

• Built-in Tablet / Pad Shelf Holder and Cup Holders

• Optional: Virtual Run: FitShow, KinoMap, And Zwift

Shipping

• 40' Q'TY: 168 Units











ITEM # 97029

ACTIVE-TREAD PRO

Programmable Motorized Treadmill

Product Size:

• Set Up Dimension: L x W x H (cm): 157.5 x 73 x 121 • Fold Up Dimension: L x W x H (cm): 94 x 73 x 134.5

Features:

• Motor Duty: 1.25 HP (Continue); 2.5 HP (Peak)

Speed Range: 1.0~14.0 Km/Hr Voltage: 220 Volt (110V Available)

• Running Surface: 120 L x 41 W (cm)

• 15-Level Power Incline

Manual Fold Up With Hydraulic Folding System

• Hand Pulse Sensors And Quick Adjust Speed & Incline Buttons On Both Sides Of The Handlebars

None Impact Cushion Deck

Built-in Transport Wheels For Easy Transport And Storage

• The Maximum Weight Capacity For This Product Is 110 kg

Computer:

• Large LCD Display Window With Blue Backlit Screen

Functions: Time, Speed, Distance, Calories, Incline, And Pulse
3 Goal Settings: Time, Distance, And Calories

• Programs: 16 Pre-set Workout Programs

• 2 Instant Speed Buttons (5, 8)

• 2 Instant Incline Buttons (5, 9)

 Audio Speaker System Included (Wireless Connection For Mobile Devices)

• Bottles And Tablet Holder Are Available For Your Convenient

• Optional: Virtual Run: FitShow, KinoMap, And Zwift

Construction:

• Tubular Iron Pipes Construction Provide Secure Stability And Durability

Shipping • 40' Q'TY: 168 Units

 FOB Port: Ningbo, China • Net Weight: 41 kgs









ETERNA WALK

Motorized Treadmill

Product Size:

Set Up Dimension: L x W x H (cm): 136 x 64 x 114

- Motor Duty: 1.25 HP (Continue); 2.5 HP (Peak)
- Speed Range: 0.5~8.0 Km/Hr
- Voltage: 220 Volt (110V Available)
- Running Surface: 110 L x 43 W (cm)
- This Treadmill Features Extended Safety Handrails With Hand Pulse Sensors On Both Sides, Providing Maximum Comfort And Safety For The Elderly Users While Running
- None Impact Cushion Running Deck With Shock Absorption Technology Reduces Impact On Joints While Running
- 2-Level Manual Incline (Front)
- Built-in Transport Wheels For Easy Moving And Storage
- Maximum Weight Capacity: 180 kg

Computer:

- Large LCD Display Window With A Blue Backlit Screen
- Functions: Time, Speed, Distance, Calories Burned, And Pulse (Heart Rate)
- 4 Instant Speed Buttons: (2.0, 3.0, 4.0, 5.0)
- A Tablet Holder Is Available For Your Convenience
- Accessory And Bottle Holders Are Positioned To Store Your Mobile Devices, Water Bottle, And More

Optional:

 Virtual Running: Compatible With Fitshow, Kinomap, And Zwift Apps

Construction:

- Tubular Iron Pipes Construction Ensures Secure Stability And Durability
- Solid Side Rails Protect The Running Desk And Provide Maximum Strength

Shipping

- 40' Q'TY: 288 Units
- FOB Port: Ningbo, China
- Net Weight: 31.5 kgs



ITEM # 97005

WALKEASE PROFESSIONAL

Motorized Treadmill & 99% Pre-Assemble

Product Size:

• Set Up Dimension: L x W x H (cm): 149.5 x 81 x 129.5 • Fold Up Dimension: L x W x H (cm): 65 x 81 x 145

Features:

- Motor Duty: 2.0HP (Continue); 3.0HP (Peak)
- Speed Range: 0.6~8 Km/Hr
- Manual Fold Up
- Voltage: 220 Volt (110V Available)
- Instant Speed & Mode & On / Off Buttons on The Handlebars
- Build in Transport Wheels for Easy Storage
- Running Surface: 102.5cm L x 51cm W
- 99% Pre-Assembly
- 2-Level Manual Incline
- Designed and Engineered for Fitness Walking
- Extra Safety When Mounting and Dismounting
- Extra Wide Belt for Walking with Balance
- Extended Handlebars with Foam Grips for Safety and Comfort
- Weight Capacity: 181kgs (400lbs)


Computer:

- Single Large LCD Display
- Function: Time, Distance, Speed, Calories, Pulse and Temperature

Shipping:

















DELUXE WALKER Smart PAD Treadmill

Product Size:

- Set Up Dimension: L x W x H (cm): 155.5 x 81 x 111
- Fold Flat Dimensions: L x W x H (cm): 164.5 x 81 x 23

Features:

- BrushLess DC Motor: BLDC Motor Will Not Have A Brush Causing Sparkle While Turning, Resulting In Lower Friction, Temperature Rises, And Maintenance Demand
- BLDC Motor: 1.5 HP (Continue); 2.5 HP (Peak)
- Speed Range: 1.0~12.0 Km/Hr (Handlebar Support Tubes Up Running Mode) 1.0~6.0 Km/Hr (Handlebar Support Tubes Down Walking Mode)
- Voltage: 220 Volt (110V Available)
- Running Surface: 125 L x 51 W (cm)
- 15-Level Power Incline
- Unique Wood Grain Design That Gives The Treadmill A Distinctive Look
- T-Knobs For Folding The Handlebar Support Tubes With Handlebar Up And Down Position, Making Fold Adjustments Simple And Fast
- The Maximum Weight Capacity For This Treadmill Is 120 kg
- Manual Fold Up
- Built-in Transport Wheels For Easy Transport And Storage
- Built-in Mobile Device Holder


Computer:

- The LED Display Window On The Motor Cover
- Functions: Time, Speed, Distance, Calories, And Incline
- Handlebar Support Tubes Down Walking Mode Function: With Innovative Handlebar Support Tubes, The Walking Mode Has A Maximum Speed Of 6 KPH To Ensure The Safety Of The User
- Equipped With A Remote Control For Convenient Adjustments
- Functions: Speed And Incline
- Audio Speaker System (Mobile Device Bluetooth Connection)
- Virtual Run: Kinomap And Zwift

Construction:

 Sturdy Steel Frame Construction Provides Secure Stability And Durability

Shipping:



15-Level Power Incline





ITEM # 97036

TOP III WALK Smart PAD Treadmill

Product Size:

 Product Dimensions: L x W x H (cm): 151 x 74.5 x 117.5 • Folded Dimensions: L x W x H (cm): 158 x 74.5 x 17.5

Features:

- DC Motor Duty: 1.25 HP (Continue); 2.5 HP (Peak) (AC Motor Available)
- Speed Range: 1.0~14.0 Km/Hr (Handrail Up Running Mode) 1.0~6.0 Km/Hr (Handrail Down Walking Mode)
- Voltage: 220 Volt (110V Available)
- Running Surface: 120 L x 45 W (cm)
- Knobs For Folding The Handrail Up And Down Position, Making Fold Adjustments Simple And Fast
- When The Handrail Is Lowered On The Treadmill, It Can Be Placed Beneath The Desk, Allowing You To Work While Walking
- Equipped With A Remote Control For Convenient Adjustments
- 99% Pre-assemble
- Adjustable Levelers For Unstable And Uneven Surfaces
- The Maximum Weight Capacity For This Product Is 120 kg

Computer:

- Large LED Screen Display Window
- Functions: Time, Speed, Distance, And, Calories
- 3 Computer Workout Goal Settings: Time, Distance, And Calories Burned
- Program: 12 Pre-set Programs
- Handrail Down Walking Mode Function: With Innovative Handrail Down Walking Mode That The Maximum Walking Speed Is 6 KPH To Ensure The Safety Of User
- Tablet Holder Are Available For Your Convenient
- •Optional: Virtual Run: Fitshow

Construction:

• Tubular Iron Pipes Construction Provide Secure Stability And Durability

Shipping:









EZ II WALK

Smart PAD Treadmill

Product Size:

• Product Size: L x W x H (cm): 132.5 x 53 x 12.5

Features:

• Motor Duty: 0.8 HP (Continue); 1.25 HP (Peak)

• Speed Range: 1.0~6.0 Km/Hr • Voltage: 220 Volt (110V Available) • Running Surface: 110 L x 41 W (cm)

 Equipped With A Remote Control For Convenient Adjustments

• Compact Size Allows The Treadmill To Be Stored Under The Sofa Or Bed

• None Impact Cushion Deck

• The Maximum Weight Capacity For This Treadmill Is 100 kg

• Built-in Transport Wheels for Easy Transport and Storage

Computer:

• 4 LED Display Windows

• Functions: Time, Speed, Distance, And Calories

• Optional: Audio Speaker System Included (Wireless Connection For Mobile Devices)

Construction:

• Sturdy And Durable Construction With Iron Frames

Shipping:

• 40' HQ: 549 Units

• FOB Port: Shenzhen, China

• Net Weight: 22.4 kgs

ITEM # 97034

AIR WALKER

Smart PAD Treadmill

Product Size:

• Product Size: L x W x H (cm): 131 x 56 x 15.5

• DC Motor Duty: 1.0 HP (Continue); 2.0 HP (Peak) (AC Motor Available)

• Speed Range: 1.0~6.0 Km/Hr • Voltage: 220 Volt (110V Available)

• Running Surface: 108 L x 42 W (cm)

• The Treadmill Can Be Placed Beneath The Desk, Allowing You To Work While Walking

• 9-Level Power Incline

• Equipped With A Remote Control For Convenient Adjustments

• Compact Size Allows The Treadmill To Be Stored Under The Sofa Or

None Impact Cushion Deck

• Built-in Transport Wheels For Easy Transport And Storage

• The Maximum Weight Capacity For This Treadmill Is 120 kg

Computer:

• The LED Display Window On The Motor Cover

• Functions: Time, Speed, Distance, Incline, And Calories Burned

• 3 Computer Workout Goal Settings: Time, Distance, And Calories Burned

• Program: 3 Pre-set Workout Programs (P01-P03)

Optional:

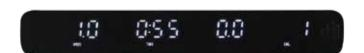
• Virtual Run: Fitshow, Kinomap, And Zwift

Construction:

• Sturdy And Durable Construction With Iron Frames

Shipping:

• 40' Q'TY: 342 Units • FOB Port: Xiamen, China • Net Weight: 27.5 kgs

















ITEM # 20793E

Electromagnetic Self-Generated Upright Bike

Product Size:

Set Up Dimension: L x W x H (cm): 100 x 48.5 x 126

Features:

- This Innovative Electromagnetic Self-generated Upright Bike Uses Energy From Your Pedaling To Generate Electricity
 Hand Pulse Sensors On The Stationary Handlebar
- The Adjustable Seat Can Be Moved Both Vertically And Horizontally
- Adjustable Leveling Feet For Stability On Uneven Surfaces
- The Maximum Weight Capacity For This Product Is 120 kg

Drive/ Tension System:

- The Self-generated Power System With A 6 kg Cast Iron Flywheel And Belt Drive Provides 32 Levels Of Generator Resistance
- The Blue Outer Ring Ambient Light On The Control Knob Indicates Resistance Levels (1-8), The Green Outer Ring Ambient Light Indicates Levels (9-15), The Yellow Outer Ring Ambient Light Indicates Levels (16-23), And The Red Outer Ring Ambient Light Indicates Levels (24-32)

Construction:

• The Solid Main Frame Construction Adds Stability • Front-mounted Transport Wheels For Easy Movement

And Storage

Heavy Duty Three Pieces Crank System
 Large Non-skid Foot Pedals With Adjustable Straps

Shipping:

• FOB Port: Xiamen, China





ITEM # 26793E

Electromagnetic Self-Generated Recumbent Bike

Product Size:

• Set Up Dimension: L x W x H (cm): 126.5~143 x 58.5 x 110

Features:

- Features:

 This Innovative Electromagnetic Self-generated Recumbers:

 Energy From Your Pedaling To Generate Electricity

 The Step-through Design Allows User Quick Entry And Exit From The Bike

 **Holder Sensors On The Rear Handlebars*

 40' Q'TY: 275 Units

 FOB Port: Xiamen, China Knobs While Seated
- Recommended For Users With A Height Range Of 150 To 190 cm
 Adjustable Leveling End Caps For Stability On Uneven Surfaces
 The Maximum Weight Capacity For This Product Is 120 kg

Drive/ Tension System:

- The Self-generated Power System With A 6 kg Cast Iron Flywheel And Belt Drive Provides 32 Levels Of Generator Resistance
 The Blue Outer Ring Ambient Light On The Control Knob Indicates Resistance Levels (1-8), The Green Outer Ring Ambient Light Indicates Levels (9-15), The Yellow Outer Ring Ambient Light Indicates Levels (16-23), And The Red Outer Ring Ambient Light Indicates Levels (24-32)

Construction:

- The Solid Main Frame Construction Adds Stability
- Front-mounted Transport Wheels For Easy Movement And Storage
- Heavy Duty Three Pieces Crank System
 Large Non-skid Foot Pedals With Adjustable Straps

- Net Weight: 32.5 kgs



ITEM # 93793E

Electromagnetic Self-Generated Elliptical Trainer

Product Size:

• Set Up Dimension: L x W x H (cm): 137 x 59.5 x 160

- This Innovative Dual-action Electromagnetic Self-generated Elliptical Trainer Uses Energy From Your Pedaling To Generate Electricity
 Hand Pulse Sensors On The Stationary Handlebar
- Low Impact Workout That Targets Upper And Lower Body Muscle Activation
- Adjustable Leveling Feet For Stability On Uneven Surfaces
 The Maximum Weight Capacity For This Product Is 120 kg

Drive/ Tension System:

- The Self-generated Power System With A 7 kg Cast Iron Flywheel And Belt Drive Provides 32 Levels Of Generator Resistance
- The Blue Outer Ring Ambient Light On The Control Knob Indicates Resistance Levels (1-8), The Green Outer Ring Ambient Light Indicates Levels (9-15), The Yellow Outer Ring Ambient Light Indicates Levels (16-23), And The Red Outer Ring Ambient Light Indicates Levels (24-32)

Construction:

- The Solid Main Frame Construction Adds Stability
 Front-mounted Transport Wheels For Easy Movement And Storage
- Heavy Duty Three Pieces Crank System
- Large Non-skid Foot Pedals

- Shipping:
 40' Q'TY: 200 Units
- FOB Port: Xiamen, China
- Net Weight: 40 kgs











- Single Large Self-generated Multifunctional Smart LED Display Monitor With Control Knob
- Monitor Functions: Scan, Time, Speed, Distance, Power (Watts), Calories Burned, Cadence (RPM), And Heart Rate
- Built-in Tablet/Smartphone Holder
- Virtual Cycling: Kinomap And Zwift
- Optional: Virtual Cycling: Fitshow















Innovative Computer Console Shape with Mobile Device Holder

ARES Magnetic Upright Bike

Product Size:

Set Up Dimension: L x W x H (cm): 85 x 52.5 x 134

- Magnetic Resistance Upright Bike With Hand Pulse
- Adjustable Saddle Can Be Adjusted In Up And Down Directions
 To Meet The Needs Of Users With Different Heights
- Hand Pulse Sensors On The Stationary Handlebar To Monitor Your Heart Rate
- Perfect Home Exercise Equipment For Room Of Any Size
- Water Bottle Holder Included
- The Maximum Weight Capacity For This Product Is 110 kg

- Drive/ Tension System:6 kg Cast Iron Flywheel, Belt Drive
- Magnetic System With 8-Level Tension Knob

ITEM # 26122

ARES Magnetic Recumbent Bike

Product Size:

• Set Up Dimension: L x W x H (cm): 145 x 57 x 104

Features:

- Magnetic Resistance Recumbent Bike With Hand Pulse
- The Step-Through Design Allows User Quick Entry And Exit From The Bike
- The Sliding Seat Rail System Is Easy And Quick With Only Single Hand To Adjust The Seat Cushion From Front To Back For User Of Different Height
- Recommended For User Height Range Of 150 To 198 cm
- The Large Seat Cushion And Backrest Support Your Buttocks And Back Provide The Maximum Comfortability
- Hand Pulse Sensors On The Handlebars To Monitor Your Heart Rate
- Water Bottle Holder Included
- Maximum Weight Capacity For This Recumbent Bike Is 120 kg

Drive System:

- 6 kg Cast Iron Flywheel, Belt Drive
- Magnetic System With 8-Level Tension Control Knob

Construction:

- The Solid Main Frame Construction For Added Stability
- Built-in Transport Wheels For Easy Moving And Storage
- Large Non-Skid Foot Pedals With Adjustable Straps
- Heavy Duty One Piece Crank System



Water Bottle Holder Included

Construction:

- The Solid Main Frame Construction For Added Stability
- Built-in Transport Wheels For Easy
- Moving And Storage

 Heavy Duty One Piece Crank System

 Large Non-skid Foot Pedals With
- Adjustable Straps

- Shipping:
 40' Q'TY: 446 Units
- FOB Port: Xiamen, China
- Net Weight: 24 kgs



Shipping:

- 40' FT: 284 Units
- FOB Port: Xiamen, China
- Net Weight: 32.5 kgs



ITEM # 93122

ARES Magnetic Elliptical Trainer

Product Size:

• Set Up Dimension: L x W x H (cm): 135 x 68 x 159

Features:

- Dual Action Magnetic Elliptical Trainer With Hand Pulse
- A 33 cm Smooth Elliptical Stride Length Provides A Comfortable Workout Without Any Strain On The Knees Or Ankles
- This Elliptical Trainer Offers You Excellent Aerobic Workout, As You Could Strength Arms And Legs At The Same Time

 • Dual Action Handlebars Provide A Complete Upper Body Workout
- Water Bottle Holder Included
- Maximum Weight Capacity For This Recumbent Bike Is 125 kg

Drive System:

- Larger Exposed 8 kg Cast Iron Flywheel, Belt Drive
- Magnetic System With 8-Level Tension Control Knob

Construction:

- The Solid Main Frame Construction For Added Stability
- Built-in Transport Wheels For Easy
- Moving And Storage
- Large Non-Skid Foot Pedals
- Heavy Duty Three Pieces Crank System

- Shipping:
 40' FT: 274 Units
 FOB Port: Xiamen, China
- Net Weight: 38.5 kgs





- Single Large 3.5" LCD Window With Two Buttons Mode And Reset
- Computer Functions: Scan, Time, Speed, Distance, Calories, Odometer, And Hand Pulse
- Built-in Tablet / Smart Phone Shelf



Shape with Mobile Device Holder

ACTIVE SWANY Magnetic Upright Bike

Product Size:

• Set Up Dimension: L x W x H (cm): 89.5 x 47.5 x 125.5 • Built-in Transport Wheels

Features:

- Magnetic Resistance Upright Cycle with Hand Pulse
- Adjustable Saddle in Height & Back / Forth
- Smooth, Quite, Durable, Compact and Comfort

Drive/Tension System:

- 5 kgs Cast Iron Flywheel, Belt Drive
- Magnetic System with 8-Level Tension Knob

ITEM # 26460N

ACTIVE SWANY Magnetic Recumbent Bike

Product Size:

• Set Up Dimension: L x W x H (cm): 130~143 x 58 x 101

Features:

- Magnetic Resistance System Recumbent Bike with Hand Pulse
- Easy Seat Adjustment and Lock While in Sitting Position
- Smooth, Quiet, Durable, Compact and Comfort

Drive/Tension System:

- 6 kgs Cast Iron Flywheel, Belt Drive
- Magnetic System with 8-Level Tension Knob

Construction:

• Built-in Transport Wheels

Construction:

• 40' Q'TY: 448 Units

FOB Port: Xiamen, ChinaNet Weight: 21 Kgs

Shipping:

• Heavy Duty 1 Piece Crank System

 Heavy Duty One Piece Crank System

Shipping:

- 40'Q'TY: 400 Units
- FOB Port: Xiamen, China
- Net Weight: 27 kgs



ITEM # 93466N

ACTIVE SWANY Elliptical Cross Trainer

Product Size:

• Set Up Dimension: L x W x H (cm): 106 x 59 x 161

Features:

- Dual Action Magnetic Elliptical Trainer with Hand Pulse
- Adjustable Saddle in Height & Back / Forth
- Smooth, Quite, Durable, Compact and Comfort

Drive/Tension System:

- 6 kgs Cast Iron Flywheel, Belt Drive
- Magnetic System with 8-Level Tension Knob

Construction:

- Built-in Transportation Wheels
- Large Non-slip Foot Pedals
- Heavy Duty One Piece Crank System

Shipping:

- 40'Q'TY: 380 UnitsFOB Port: Xiamen, China
- Net Weight: 33 kgs





ITEM # 93466N



- Single Extra Large LCD With Three Buttons, Mode / Set / Reset
- Function: Scan, Time, Speed, Distance, Total, Calorie and Pulse
- Built-in Tablet / Pad Shelf



Innovative Computer Console Shape with Mobile Device Holder

FORMULA Magnetic Upright Bike

Product Size:

• Set Up Dimension:L x W x H (cm): 82.5~112 x 50 x 135

Features:

- Magnetic Tension Upright Cycle with Hand Pulse
- Adjustable Saddle in Height / Back & Forth
- Adjustable Handlebar
- Smooth, Quiet, Durable, Compact and Comfort

Drive/ Tension System:

- 6 kgs Cast Iron Flywheel, Belt Drive
- Magnetic System with 8-Level Tension Knob

ITEM # 26582

FORMULA Magnetic Recumbent Bike

Product Size:

• Set Up Dimension: L x W x H (cm): 125~149 x 57.5 x 95

Features:

- Magnetic Tension System Recumbent Bike with Hand Pulse
- Easy Seat Adjustment and Lock While in Sitting Position
- The Recumbent Bike Can Accommodate Users Between 150 to 195 cm Tall
- Smooth, Quiet, Durable, Compact and Comfort

Drive/ Tension System:

- 6 kgs Cast Iron Flywheel, Belt Drive
- Magnetic System with 8-Level Tension Knob

Construction:

- Built-in Transport Wheels
- Heavy Duty One Piece Crank System

Shipping:

- 40' Q'TY: 450 Units
- FOB Port: Xiamen, China
- Net Weight: 24 kgs



Construction:

- Built-in Transport Wheels
- Heavy Duty One Piece Crank System

Shipping:

- 40' Q'TY: 360 Units
- FOB Port: Xiamen, China
- Net Weight: 31 kgs



ITEM # 93586N

FORMULA Elliptical Cross Trainer

Product Size:

• Set Up Dimension: L x W x H (cm): 125.5 x 56 x 159

Features:

- Dual Action Magnetic Elliptical Trainer with Hand
- Adjustable Saddle in Height / Back and Forth
- Smooth, Quiet, Durable, Compact and Comfort

Drive/ Tension System:

- 7 kgs Cast Iron Flywheel, Belt Drive
- Magnetic System with 8-Level Tension Knob

Construction:

- Built-in Transport Wheels
- Large Non-skid Foot Pedals
- Heavy Duty One Piece Crank System

Shipping:

• Net Weight: 36 kgs



Computer .



- Single Large 3.5" LCD Window With Two Buttons Mode And Reset
- Computer Functions: Scan, Time, Speed, Distance, Calories, Odometer, And Hand Pulse
- Built-in Tablet / Smart Phone Shelf



Innovative Computer Console

ITEM # 20590N

METEOR Magnetic Upright Bike

Product Size:

Set Up Dimension: L x W x H (cm): 102 x 50 x 126

Features:

- Magnetic Resistance Upright Cycle with Hand Pulse
- Adjustable Saddle in Height / Back / Forth
- Adjustable Handlebar
- Smooth, Quiet, Durable, Compact and Comfort

Drive/ Tension System:

- 6 kgs Cast Iron Flywheel, Belt Drive
- Magnetic System with 8-Level Tension Knob

Construction:

- Built-in Transportation Wheels
- Heavy Duty One Piece Crank System

Shipping:

- 40'Q'TY: 468 Units
- FOB Port: Xiamen, China
- Net Weight: 25 kgs



ITEM # 26590N

METEOR Magnetic Recumbent Bike

Product Size:

• Set Up Dimension: L x W x H (cm): 157~136 x 58 x 102

Features:

- Magnetic Resistance System Recumbent Bike with Hand Pulse
- Easy Seat Adjustment and Lock while in Sitting Position
- Smooth, Quiet, Durable, Compact and Comfort

Drive/ Tension System:

- 6 kgs Cast Iron Flywheel, Belt Drive
- Magnetic System with 8-Level Tension Knob

Construction:

- Built-in Transportation Wheels
- Heavy Duty One Piece Crank System

Shipping:

- 40' Q'TY: 342 Units
- FOB Port:Xiamen, China
- Net Weight: 31 kgs



ITEM # 93590N

METEOR Elliptical Cross Trainer

Product Size:

Set Up Dimension: L x W x H (cm): 124 x 60 x 160

Features:

- Dual Action Magnetic Elliptical Trainer with Hand Pulse
- Smooth, Quite, Durable, Compact and Comfort

Drive/ Tension System:

- 7 kgs Cast Iron Flywheel, Belt Drive
- Magnetic System with 8-Level Tension Knob

Construction:

- Built-in Transportation Wheels
- Large Non-skid Foot Pedals
- Heavy Duty One Piece Crank System

Shipping:

- 40'Q'TY: 330 Units
- FOB Port: Xiamen, China
- Net Weight: 33.5 kgs



Computer



- Single LCD Display with Three Buttons- Set / Mode / Reset
- Functions:Scan, Time, Speed, Odometer, Distance, Hand Pulse and Calories
- Built-in Tablet / Pad Shelf / Holders



Innovative Computer Console Shape with Mobile Device Holder

ACCORD Magnetic Upright Bike

Product Size:

• Set Up Dimension: L x W x H (cm): 88.5 x 47.5 x 122

Features:

- Magnetic Tension Upright Cycle with Hand Pulse
- Adjustable Saddle in Height
- Smooth, Quiet, Durable, Compact and Comfort

Drive/Tension System:

- 4 Kgs Cast Iron Flywheel, Belt Drive
- Magnetic System with 8-Level Tension Knob

Shipping: • 40' Q'TY: 488 Units

Construction:

• FOB Port : Xiamen, China

Built-in Transport Wheels

• Net Weight: 19 Kgs



ITEM # 26470N

ACCORD Magnetic Recumbent Bike

Product Size:

• Set Up Dimension: L x W x H (cm): 113.5~144.5 x 59.5 x 102

Features:

- Magnetic Tension Recumbent Bike with Hand Pulse
- Easy Seat Adjustment and Lock while in Sitting Position
- Smooth, Quiet, Durable, Compact and Comfort

Drive/Tension System:

- 4 Kgs Cast Iron Flywheel, Belt Drive
- Magnetic System with 8-Level Tension Knob

Construction:

- Built-in Transport Wheels
- Heave Duty One Piece Crank System

Shipping:

- 40'Q'TY: 510 units
- FOB Port : Xiamen, China
- Net Weight: 21.5 Kgs



ITEM # 93476N

ACCORD Elliptical Cross Trainer

Product Size:

• Set Up Dimension: L x W x H (cm): 109 x 55.5 x 159

- Dual Action Magnetic Elliptical Trainer with Hand Pulse
- Adjustable Saddle in Height / Back and Forth
- Smooth, Quiet, Durable, Compact and Comfort

Drive/Tension System:

- 5 Kgs Cast Iron Flywheel, Belt Drive
- Magnetic System with 8-Level Tension Knob

Construction:

- Built-in Transport Wheels
- Large Non-skid Foot Pedals
- Heave Duty One Piece Crank System

Shipping:

- 40'Q'TY: 416 units
- FOB Port : Xiamen, China
- Net Weight: 31 Kgs



ITEM # 93470N

Computer _



- Single Extra Large LCD With Three Buttons, Mode / Set / Reset
- Function: Scan, Time, Speed, Distance, Total, Calorie and Pulse
- Built-in Tablet / Pad Shelf



ITEM # 93476N

Innovative Computer Console Shape with Mobile Device Holder

ITEM # 20250N

STRAIGHT Magnetic Upright Bike

Product Size:

• Set Up Dimension:L x W x H (cm): 87 x 45 x 120

Features:

- Magnetic Tension Upright Cycle with Hand Pulse
- Adjustable Saddle in Height
- Smooth, Quiet, Durable, Compact and Comfort

Drive/ Tension System:

- 3.5 kgs Cast Iron Flywheel, Belt Drive
- Magnetic System with 8-Level Tension Knob

Construction:

- Built-in Transport Wheels
- Heavy Duty One Piece Crank System

Shipping:

- 40' Q'TY: 941 Units
- FOB Port: Xiamen, China
- Net Weight: 15.5 kgs



ITEM # 26250N

STRAIGHT Magnetic Recumbent Bike

Product Size:

• Set Up Dimension:L x W x H (cm): 125~146 x 59 x 96

Features:

- Magnetic Tension System Recumbent Bike with Hand Pulse
- Smooth, Quiet, Durable, Compact and Comfort
- Easy Seat Adjustment And Lock While In Sitting Position

Drive/ Tension System:

- 3.5 kgs Cast Iron Flywheel, Belt Drive
- Magnetic System with 8-Level Tension Knob

Construction:

- Built-in Transportation Wheels
- Heavy Duty One Piece Crank System

Shipping:

- 40' Q'TY: 540 Units
- FOB Port: Xiamen, China
- Net Weight: 21 Kgs



ITEM # 93256N

STRAIGHT Elliptical Cross Trainer

Product Size:

Set Up Dimension:L x W x H (cm): 100 x 66 x 157

Features:

- Dual Action Magnetic Elliptical Trainer with Hand Pulse
- · Adjustable Saddle in Height / Back and Forth
- Smooth, Quiet, Durable, Compact and Comfort

Drive/ Tension System:

- 5.5 kgs Cast Iron Flywheel, Belt Drive
- Magnetic System with 8-Level Tension Knob

Construction:

- Built-in Transport Wheels
- Large Non-skid Foot Pedals
- Heavy Duty One Piece Crank System

Shipping:

40' Q'TY: 516 UnitsFOB Port: Xiamen, ChinaNet Weight: 28.2 Kgs





ITEM # 93250N

ITEM # 93256N



- Single LCD Window w/ One Button
- Function: Scan, Time, Speed, Distance, Calorie, Odometer and Pulse
- Built-in Tablet / Pad Shelf



cv: mag/ RECUM Magnetic Recumbent Bike

Product Size:

• Set Up Dimension: L x W x H (cm): 136 x 58 x 102

Features:

- The Step-through Design Allows User Quick Entry And Exit From The Bike
- The Rear Handlebars Are Ergonomically Designed For A Comfortable And Secure Grip, Ensuring A Smooth Cycling Experience
- The Sliding Seat Rail System Is Easy And Quick To Adjust Using A Handle While Seated, Allowing Users Of Different Heights To Move The Seat Cushion Forward Or Backward
- The Large Seat Cushion And Backrest Support Your Buttocks And Back, Providing Maximum Comfort
- Recommended For Users With A Height Range Of 145 To 190 cm
- Adjustable Leveling End Caps For Stability On Uneven Surfaces
- Perfect Home Exercise Equipment For Rooms Of Any Size
- Water Bottle Holder Included
- Maximum Weight Capacity: 110 kg

Drive/Tension System:

- 3 kg Flywheel And Belt Drive For Smooth, Quiet Operation
- 8 Levels Of Magnetic Tension Knob For An Easy Or More Challenging

Construction:

- The Solid Main Frame Construction Adds Stability
- Front-mounted Transport Wheels For Easy Movement And Storage
- Heavy Duty Three Pieces Crank System
- Large Non-skid Foot Pedals With Adjustable Straps

ITEM # 26220

Magnetic Recumbent Bike

Product Size:

• Set Up Dimension: L x W x H (cm): 132.5 x 59.5 x 106

- The Step-Through Design Allows User Quick Entry And Exit From The Bike
- The Sliding Seat Rail System Is Easy And Quick To Adjust With Only A Single Hand While In A Seated Position, Allowing Users Of Different Heights To Move The Seat Cushion Forward Or Backward
- Recommended For User Height Range Of 150 To 190 cm
- The Large Seat Cushion And Backrest Support Your Buttocks And Back, Providing Maximum Comfort
- The Front Handles And Rear Handlebars Are Ergonomically Designed For A Comfortable And Secure Grip, Ensuring A Smooth Cycling Experience
- The Hand Pulse Sensors On The Rear Handlebars Enable You To Monitor Your Heart Rate
- Adjustable Leveling End Caps For Uneven Floors
- Maximum Weight Capacity For This Recumbent Bike Is 120 kg

Drive/Tension System:

- 5 kg Cast Iron Flywheel, Belt Drive
- Magnetic System With 8-Level Tension Knob

Construction:

- The Solid Main Frame Construction For Added Stability
- Built-in Transport Wheel For Easy Moving And Storage
- Large Non-Skid Foot Pedals With Adjustable Straps
- Heavy Duty Three Pieces Crank System

Shipping:

- Net Weight: 29 kgs



- **Shipping:** 40'Q'TY: 328 units;
- FOB Port: Xiamen, China



Computer_



- Single Large LCD Display Monitor With One Button
- Monitor Functions: Scan, Time, Speed, Distance, Calories Burned, And Odometer, And Pulse (Optional Function With Hand Pulse Sensors Or A Wireless Heart Rate Monitor Accessory, Not Included)
- The Angle Of The Monitor Can Be Adjusted To The Most Comfortable Viewing Angle For Users Of Different Heights Built-in Tablet/Smartphone Holder

Optional:

Virtual Cycling: Compatible With Kinomap And FitShow













- Single LCD Display Window With One Button
- The Computer Equipped To Record Scan, Time, Speed, Distance, Calories Burned, And Pulse
- Smartphone / Tablet Holder Are Available For Your Convenient

Optional:

Virtual Cycle: Fitshow, Kinomap, And Zwift









Cross Walk Programmable Magnetic Elliptical Trainer

Product Size:

• Set Up Dimension: L x W x H (cm): 143.5 x 66 x 169

Features:

- Programmable Magnetic Elliptical Trainer with Hand Pulse
- Design with an Additional 18"(45cm) Stride Length Compares to Similar Spec Competitors
- Dual-Action Handlebars Provide Lower or Full Body Workouts
- Dual Transmission 1:18 High Gear Ratio Design Offers Better Inertia with a Smoother Workout Experience Than Regular Elliptical with 1:8 Only
- 15cm Q-Factor with Ergonomic Design to Maximize Workout Efficiency
- 15cm Low Step-On Height Provides Easy Access to The Machine
- Tablet and Water Bottle Holder Included
- Maximum User Weight 120 kg

Drive/ Tension System:

- 4.5 kg Flywheel With Dual Transmission
- 24 Levels Magnetic Resistance

Construction:

- Front-Mounted Transport Wheels For Easy Moving
- Large Anti-Slip Foot Pedals
- Heavy Duty Three Pieces Crank System

Shipping:

40' Q'TY: 200 Units
FOB Port: Xiamen, China
Net Weight: 42 kgs

ITEM # 94110

Lite Programmable Elliptical Trainer

Product Size:

• Set Up Dimension: L x W x H (cm): 116 x 54.5 x 155

Features:

- Dual Action Magnetic Elliptical Trainer With Hand Pulse
- Voltage: 220 Volt (110V Available)
- Low Impact Workout That Targets Upper And Lower- body Muscle Activation
- The Large Stride 45 cm Offers The Most Intensive Workout With A Smooth Elliptical Motion
- Aluminum Wheel Tracks Allow The Wheels To Slide Smoothly With Minimal Friction
- Large Handlebars For Maximum Comfort
- AC Adapter and Bottle Holder Included
- Adjustable Leveling Feet For Uneven Floors
- The Maximum Weight Capacity For This Elliptical Trainer Is 125 kg

Drive System:

- Larger 6 kg Flywheel, Belt Drive
- 16 Levels Magnetic Resistance with Motorized Tension Control

Construction:

- High Quality Solid Steel Construction
- Built-in Transport Wheels For Easy Transport And Storage
- Large Non-skid Foot Pedals
- Heavy Duty Three Pieces Crank System

Shipping:

- 40' HQ: 168 Units
- FOB Port: Shenzhen, China
- Net Weight: 46.5 kgs



- Single Extra Large LCD Monitor Displays Time, Speed, Distance, Calories Burned, Pulse, Odometer, RPM And Watts
- 21 Pre-Set Workout Programs
- 3 Goals Setting: Time, Distance and Calories
- 6 Stages Recovery Program: Console Will Detect HR to Select The Best Stage For The User
- Built-in Tablet / Pad Shelf
- AC Powered







- Single Extra Large LCD Display Window With Blue Backlit Screen
- Functions: Time, Speed, Distance, Calories Burned, Pulse, Odometer, RPM and Watts
- 3 Goal Settings: Time, Distance, And Calories
- Programs: 1 Manual Program, 13 Pre-set Programs, 1 Body Fat Ratio Program, 1 Target Heart Rate Control Program, 4 Heart Rate Control Programs (55%, 65%, 75%, And 85% Of Your Maximum Heart Rate), And 4 Customized User Setting Programs
- 6 Stages Recovery Program: Console Will Detect Heart Rate To Select The Best Stage For The User
- Smartphone/Tablet Holder Are Available For Your Convenient

Magnetic Elliptical Trainer

Product Size:

- Product Dimensions: L x W x H (cm): 137 x 74.5 x 168
- Folded Dimensions: L x W x H (cm): 137 x 74.5 x 75.5

Features:

- Dual Action Magnetic Elliptical Trainer With Hand Pulse
- Low Impact Workout That Targets Upper And Lower-body Muscle Activation
- The Large Stride 40 cm Offers The Most Intensive Workout With A Smooth Elliptical Motion
- Aluminum Wheel Tracks Allow The Wheels To Slide Smoothly With Minimal Friction
- Large Handlebars For Maximum Comfort
- The Front Post Can Be Folded Down By Removing The Bolts, Making The Folding Process Simple And Fast
- Adjustable Leveling Feet For Uneven Floors
- The Maximum Weight Capacity For This Elliptical Trainer Is 120 kg

Drive System:

- 8 kg Flywheel And Belt Drive For Smooth Quite Operation
- 8 Levels Magnetic Tension Knob For An Easy Or More Challenging Workout

Construction:

- High Quality Solid Steel Construction
- Built-in Transport Wheels For Easy Transport And Storage
- Large Non-skid Foot Pedals
- Heavy Duty Three Pieces Crank System

Shipping:

- 40' Q'TY: 120 Units
- FOB Port: Xiamen, China
- Net Weight: 49 kgs





ITEM # 94800

DYNASTY PRO Magnetic Elliptical Trainer

Product Size:

Set Up Dimension: L x W x H (cm):164 x 64 x 169

Features:

- Dual Action Magnetic Elliptical Trainer with Hand Pulse
- Smooth, Quiet, Durable and Comfort

Drive/ Tension System:

- 8 kgs Cast Iron Flywheel, Belt Drive
- Magnetic Resistance with 8-Level Tension Knob

Construction:

- Built-in Transportation Wheels
- Large Non-skid Foot Pedals
- Heavy Duty Three Pieces Crank System

Shipping:

- 40'Q'ty: 135 Units
- FOB Port : Xiamen, China
- Net Weight: 55 Kgs

Computer



- Large LCD Display Window With Three Buttons -Mode, Set, And Reset
- Computer Functions: Scan, Time, Speed, Distance, Calories, Odometer, And Pulse
- 4 Computer Workout Goal Settings: Time, Distance, And Calories Burned, And Heart Rate
- Smartphone/Tablet Holder Are Available For Your Convenient
- Optional: Virtual Cycling: FitShow, Kinomap, And Zwift











- Single Display LCD with Three Buttons, Mode/Set/Reset
- Function: Scan, Time, Speed, Distance, Odometer, Calorie and Pulse
- Built-in Tablet/Pad Shelf



KNIGHT Elliptical Cross Trainer

Product Size:

• Set Up Dimension: L x W x H (cm): 129.5 x 58 x 158

Features:

- Dual Action Magnetic Elliptical Trainer with Hand
- This Elliptical Trainer Offers You Excellent Aerobic Workout, As You Could Strength Arms And Legs At The Same Time
- Dual Action Handlebars Provide A Complete Upper **Body Workout**
- Maximum Weight Capacity For This Elliptical Trainer Is 120 kg
- Smooth, Quiet, Durable, Compact and Comfort

Drive/ Tension System:

- 8 kg Cast Iron Flywheel, Belt Drive
- Magnetic System With 8-Level Tension Knob

Construction:

• Front-Mounted Transport Wheels For Easy Moving And Storage

• Large Non-Skid Foot Pedals

• Heavy Duty One Piece Crank System

Shipping:

- 40' Q'TY: 243 Units
- FOB port Xiamen, China
- Net Weight: 41.5 kgs



Innovative Computer Console Shape with Mobile Device Holder



ITEM # 28490

FAN EXERCISE BIKE

Product Size:

• Product Dimensions: L x W x H (cm): 126.5 x 60 x 133

Features:

- Dual-Action Fan Exercise Bike With A 54 cm Fan Diameter
- Pushing And Pulling The Padded Handrail Arms While Pedaling Engages The Full Range Of Motion Against The Resistance, Providing A Full Body Workout
- Rest Your Feet On The Foot Pegs While Pushing And Pulling The Padded Handrail Arms To Focus Only On Your Upper Body Workout
- Adjustable Seat In Both Vertical And Horizontal Directions For A Comfortable Seating Position
- Adjustable Levelers For Stability On Uneven Surfaces
- The Maximum Weight Capacity For This Product Is 120 kg

Drive (Tension) System:

- Chain And Belt Drive Mechanism For Smooth Operation
- Fan Wheel Air Resistance System Automatically Increases Resistance As You Pedal Faster

Construction:

- The Bike Is Constructed Of High Quality Metal Tube For Strength

 Shape with Mobile Device Holder And Durability
- Front-mounted Transport Wheels For Easy Movement And
- Heavy-duty Three Pieces Crank System For Enhanced Durability
- Reinforced Foot Pedals To Prevent Slipping While Pedaling

Shipping:

• 40' Q'TY: 240 Units





- Large 3.5" LCD Window With Two Buttons Mode / Reset
- Computer Functions: Scan, Time, Speed, Distance, Calories, Odometer, And Hand Pulse
- Built-in Tablet / Smart Phone Holder



- Large LCD Display Window With 3 Buttons Mode, Set, And Reset
- Computer Functions: Scan, Time, Speed, Distance, Calories, And Odometer
- Three Goal Settings: Time, Distance, And Calories Burned
- Built-in Tablet/Smartphone Holder For Your Convenience
- Compatible With Kinomap And Zwift Apps On iOS And Android For Workout Monitoring









SNEFROU Magnetic Upright Bike

Product Size:

Set Up Dimension: L x W x H (cm): 84 x 49 x 126

Features:

- Adjustable Saddle In Height For Comfortable Seating Position
- Hand Pulse Sensors On The Stationary Handlebar To Monitor Your Heart Rate
- Adjustable End Caps For Uneven Floors
- The Maximum Weight Capacity For This Product Is 110 kg

Drive/ Tension System:

- 3.5 kg Cast Iron Flywheel, Dual Belt Driven To Increase The Inertia
- 14 Levels Magnetic Tension Knob For An Easy Or More Challenging Workout

ITEM # 26130HP

Circle Magnetic Recumbent Bike

Product Size:

• Set Up Dimension: L x W x H (cm): 121~129 x 54 x 110

Features:

- The Step-Through Design Allows User Quick Entry And Exit From The Bike
- The Sliding Seat Rail System Is Easily And Quickly Adjustable Using The Knob, Which Allows Users Of Different Heights To Move The Seat Cushion Forward Or Backward
- Recommended For User Height Range Of 150 To 190 cm
- The Hand Pulse Sensors On The Rear Handlebars Enable You To Monitor Your Heart Rate
- Adjustable Leveling End Caps For Uneven Floors
- Built-in Water Bottle Holder Included
- Maximum Weight Capacity For This Recumbent Bike Is 110 kg

Drive System:

- 4 kg Cast Iron Flywheel, Belt Drive
- Magnetic System With 14-Level Tension Knob

ITEM # 26320B

Gentle Revolution Magnetic Recumbent Bike

Product Size:

• Set Up Dimension: L x W x H (cm): 130~136 x 57 x 86

Features

- The Step-Through Design Allows User Quick Entry And Exit From The Bike
- The Sliding Seat Rail System Is Easy And Quick To Adjust With The L-Shaped Knob, Allowing Users Of Different Height To Move The Seat Cushion From Front To Back
- Recommended For User Height Range Of 150 To 195 cm
- Hand Pulse Sensors On The Handlebars To Monitor Your Heart Rate
- Maximum Weight Capacity For This Recumbent Bike Is 110 kg

Drive (Tension) System:

- 6 kg Flywheel And Belt Drive For Smooth Quite Operation
- 8 Levels Magnetic Tension Knob For An Easy Or More Challenging Workout

Computer _



- Single Large LCD Display Window With One Button
- Computer Functions: Scan, Time,
 Speed, Distance, Calories, Odometer,
 And Pulse
- Built-In Smart Phone / Tablet Holder Included

Construction:

- The Solid Main Frame Construction For Added Stability
- Front-Mounted Transport Wheels For Easy Moving And Storage
- Heavy Duty Three Pieces Crank System
- Large Non-Skip Foot Pedals With Adjustable Straps

Shipping:

- 40' Q'TY: 618 Units
- FOB Port: Xiamen, China
- Net Weight: 21.5 kgs

Construction:

- The Solid Main Frame Construction For Added Stability
- Built-in Transport Wheels For Easy Moving And Storage





- 40' Q'TY: 330 Units
- FOB Port: Xiamen, China
- Net Weight: 27 kgs



Construction:

- The Solid Main Frame Construction For Added Stability
- Front-Mounted Transport Wheels For Easy Moving And Storage
- Heavy Duty One Piece Crank System
- Large Non-Skip Foot Pedals With Adjustable Straps

Shipping:

- 40 FT / 448 units
- FOB Port: Xiamen, China
- Net Weight: 28 kgs



- Single Large LCD Display Window With Three Buttons, Mode / Set / Reset
- The Computer Equipped To Record Scan, Time, Speed, Distance, Calories Burned, Odometer, And RPM
- 3 Computer Workout Goal Settings: Time, Distance, And Calories Burned
- Built-in Tablet / Smart Phone Shelf
- Optional: Virtual Cycle: FitShow, And KinoMap









EASY FIT Magnetic Upright Bike

Product Size:

• Set Up Dimension:L x W x H (cm): 99.5 x 44 x 126.5

Features:

- Magnetic Resistance Upright Bike With Hand Pulse
- Adjustable Saddle In Both Vertical And Horizontal Directions For Comfortable Seating Position
- Hand Pulse Sensors On The Stationary Handlebar To Monitor Your Heart Rate
- Perfect Home Exercise Equipment For Room Of Any Size
- The Maximum Weight Capacity For This Product Is 110 kg

Drive/ Tension System:

- 3 kg Cast Iron Flywheel, Belt Drive
- Magnetic System With 8-Level Tension Knob

ITEM # 20293

EVOKE Magnetic Upright Bike

Product Size:

Set Up Dimension: L x W x H (cm): 93.5 x 45 x 124

Features:

- Magnetic Resistance Upright Bike With Hand Pulse
- Adjustable Saddle In Both Vertical And Horizontal Directions For Comfortable Seating Position
- Hand Pulse Sensors On The Adjustable Handlebar To Monitor Your Heart Rate
- Perfect Home Exercise Equipment For Room Of Any Size
- The Maximum Weight Capacity For This Product Is 110 kg

Drive/Tension System:

- 5 kg Cast Iron Flywheel, Belt Drive
- Magnetic System With 8-Level Tension Knob

ITEM # 20460T

ACTIVE SWANY Desk Upright Bike

Product Size:

• Set Up Dimension: L x W x H (cm): 107 x 51 x 111.5

Features:

- Magnetic Resistance Upright Bike With Large Desktop
- Perfect Home Exercise Equipment For Room Of Any Size
- Easy To Get On And Off With The Step-Through Design
- Hand Pulse Sensors On The Foam Grip Handlebar To Monitor Your Heart Rate
- Adjustable Seat With Up And Down Adjustability For Comfortable Seating Position
- Adjustable Leveling Feet For Unstable And Uneven Surfaces
- The Maximum Weight Capacity For This Product Is 110 kg

Drive/Tension System:

- 5 kg Flywheel And Belt Drive For Smooth Quite Operation
- 8 Levels Magnetic Tension Knob For An Easy Or More Challenging Workout

Construction:

 The Solid Main Frame Construction For Added Stability

 Front-Mounted Transport Wheels For Easy Moving And Storage

 Heavy Duty One Piece Crank System

 Large Non-skid Foot Pedals With Adjustable Straps

Shipping:

• 40' Q'TY: 672 Units

• FOB Port: Xiamen, China

• Net Weight: 18 kgs



Construction:

 The Solid Main Frame Construction For Added Stability

 Front-Mounted Transport Wheels For Easy Moving And Storage

 Heavy Duty One Piece Crank System

 Large Non-skid Foot Pedals With Adjustable Straps

Shipping:

• 40' Q'TY: 688 Units

• FOB Port: Xiamen, China

• Net Weight: 20 Kgs



Construction:

 The Bike Is Constructed Of High Quality Metal Tube For Strength And Durability

 Front-Mounted Transport Wheels For Easy Moving And Storage

 Heavy Duty One Piece Crank System

 Large Non-Skip Foot Pedals With Adjustable Straps

Shipping:

- 40' Q'TY: 426 Units
- FOB Port: Xiamen, China
- Net Weight: 22 Kgs





- Single Large 3.5" LCD Display Window With Two Buttons, Mode / Reset
- Computer Functions: Scan, Time, Speed, Distance, Calories Burned, Odometer, And Pulse
- Built-in Tablet / Smart Phone Shelf
- Optional: Virtual Cycle: FitShow









- Single LCD Display Window With One Button
- Computer Functions: Scan, Time, Odometer, Calories, Speed, Distance, And Heart Rate (Pulse)
- The Computer Console Can Be Used
 As A Smart Phone / Tablet Holder
- Optional: Virtual Cycle: FitShow







ITEM # 20171N

PIONEER II Magnetic Upright Bike

Product Size:

• Set Up Dimension: L x W x H (cm): 86 x 53 x 130

Features:

- Magnetic Tension Upright Cycle with Hand Pulse
- Adjustable Saddle in Height
- Smooth, Quiet, Durable, Compact and Comfort

Drive/ Tension System:

- 4.5 kgs Cast Iron Flywheel, Belt Drive
- Magnetic Resistance with 8-Level Tension Knob

Construction:

- Built-in Transport Wheels
- Heavy Duty One Piece Crank System

Shipping:

• 40' Q'TY: 689 Units • FOB Port: Xiamen, China • Net Weight: 19 kgs



High Quality Main Frame Which is Molded in One Body with Curve Shape Design



Innovative Computer Console Shape with Mobile Device Holder



ITEM # 21055

XKROSS Magnetic Upright Bike

Product Size:

- Set Up Dimension: L x W x H (cm): 84.5 x 44 x 110
- Fold Up Dimension: L x W x H (cm): 48 x 44 x 130.5

Features:

- Magnetic Bike with Hand Pulse
- Adjustable Saddle in Height
- With Folding Frame for Easy Storage
- Perfect Home Exercise Equipment for Room of Any Size
- Smooth, Quiet, Durable, Compact and Comfort

Drive/Tension System:

- 2kg Cast Iron Flywheel, Belt Drive
- Magnetic System with 8-Level Tension Knob

Construction:

- Built-in Transport Wheels
- Heavy Duty Three Pieces Crank System
- Large Non-Skid Foot Pedals with Adjustable Straps

Shipping:

• 40' Q'TY: 600 Units • FOB Port: Xiamen, China • Net Weight: 15 kgs





- Single Extra Large 3.8" LCD with 3 Buttons, Mode / Set / Reset
- Functions: Scan, Time, Speed, Distance, Calories, Odometer and Hand Pulse
- Built-in Tablet / Smart Phone Shelf

- Single LCD Display Window with One Button
- Functions: Scan, Time, Speed, Distance, Odometer, Calories and Pulse

Air Dynamic 2.0 Magnetic Rower PC

Product Size:

• Set Up Dimension: L x W x H (cm): 249.5 x 38.5 x 97

Fold Up Dimension: L x W x H (cm): 130 x 38.5 x 175

Features:

- Full Body Low Impact Workout Targets Forearms, Biceps, Triceps, Shoulders, Legs, Thighs And More
- Long Handlebar Provides Comfortable Grips For Each Stroke
- Large Ergonomic Seat Cushion Provides Extra Comfort For A Long Session Workout
- Seat With Rollers For Smooth Rowing Strokes
- Quiet Durable Nylon Rowing Belt Allows You To Watch TV Or Listen To Music While Exercising
- Folds Easily For Storage While Not In Use
- Large Rear Stabilizer End Caps Prevent Rocking To Ensure A Smooth Rowing Experience
- AC Adapter Included
- The Maximum Weight Capacity For This Product Is 125 kg
- Recommended Maximum User Height Up To 195 cm



Monitor Angle and Height Can Be Adjusted In a Wide Range With an Elegant Mechanism



Stylish Air Outtake Blows Wind For Exercise Comfort.



Handlebar Can Be Placed on Two Positions



Ultra Smooth Rowing Experien Created By Aluminum Track With

Computer:

- Large Computer Console With Three Control Buttons And One Control Knob/Button
- Large LCD Window Displays Time, Time/500M, SPM (Stroke Per Minute), Distance, Strokes, Total Strokes, Calories Burned, Resistance Level, Watt (Energy Consumption), Pulse (When Using A Compatible Heart Rate Monitor Chest Belt), And Heart Rate Recovery
- 5 Computer Workout Goal Settings: Time, Distance, Strokes, Calories Burned, And Pulse
- 8 Computer Pre-set Workout Programs
- 5 Customizable HIIT (High-Intensity Interval Training) Intervals For HIIT Workout Programs
- 2 Customized User Setting Programs And 1 Race Program
- Smartphone / Tablet Holder Are Available For Your Convenient
- Virtual Row: Kinomap

Optional:

Heart Rate Monitor Chest Belt (Suitable For All Fitness Devices With A 5 kHz Receiver)

Construction:

- The High Quality Aluminum Slide Track and Steel Frame Of The Rowing Machine Firmly Support And Sturdiness For The Users While Rowing
- 7 Adjustable Levels Foot Pedals With Adjustable Straps Fit Any Size Foot
- Front-Mounted Transport Wheels For Easy Transport And Storage

Drive/Tension System:

• 16 Levels Magnetic Resistance With Motorized Tension Control For An Easy Or More Challenging Workout

Shipping:

- 40'Q'TY: 140 Units (1 Unit/ 2 Ctns)
- FOB Port: Taichung, Taiwan
- Net Weight: 38 kgs











ROTICAL Programmable Magnetic Rower

- Set Up Dimension: L x W x H (cm): 193.5 x 72 x 128
- Fold Up Dimension: L x W x H (cm): 109 x 72 x 151

Features:

- Full-body, Low-Impact Workout Targets Forearms, Biceps, Triceps, Shoulders, Legs, Thighs And More
- Dual Independent Rowing Handles With Comfortable Grip, Offering A Realistic Rowing Motion For Full Arm, Shoulder, And Chest Exercises
- Large Ergonomic Seat Cushion Provides Extra Comfort For A Long Session Workout
- Seat Equipped With Rollers For Smooth Rowing Strokes
- Folds Easily For Storage When Not In Use
- Four Adjustable Levelers Prevent Rocking On Uneven Floors, Ensuring A Smooth Rowing Experience
- AC Adapter Included
- The Maximum Weight Capacity: 130 kg
- Recommended Maximum User Height Up To 200 cm

Drive (Tension) System:

- 16 Levels Of Magnetic Resistance With Motorized Tension Control For Easy To Challenging Workouts
- Chain And Belt Driven Dual Transmission Mechanism Provides Strength For Intense Workout

Construction:

- High-quality Slide Track and Sturdy Steel Frame Offer Stable Support For Users During Rowing
- 6 Adjustable Levels Foot Pedals With Adjustable Straps Fit Any Size Foot
- Front-mounted Transport Wheels For Easy Transportation And Storage

• FOB Port: Xiamen, China • Net Weight: 55 kgs

Shipping:

• 40' Q'TY: 168 Units

ITEM # 30330

Sahoure Magnetic Rower

Product Size:

- Set Up Dimension: L x W x H (cm): 168 x 48 x 65
- Fold Up Dimension: L x W x H (cm): 68 x 48 x 168

Features:

- Full-body, Low-impact Workout Targets Forearms, Biceps, Triceps, Shoulders, Legs, Thighs And More
- Long Handlebar Offers A Comfortable Grip For Each Stroke
- Large Ergonomic Seat Cushion Provides Extra Comfort For A Long Session Workout
- Seat Equipped With Rollers For Smooth Rowing Strokes
- Durable, Quiet Nylon Rowing Belt Enables You To Watch TV Or Listen To Music While Exercising
- Easily Lift The Rower Into A Full Vertical Storage Position When Not In Use
- Three Adjustable Levelers Prevent Rocking On Uneven Floors, Ensuring A Smooth Rowing Experience
- The Maximum Weight Capacity: 120 kg
- Recommended Maximum User Height Up To 190 cm

Drive (Tension) System:

• 16 Levels Of Magnetic Resistance With Manual Tension Control For Easy To Challenging Workouts

Construction:

- High-quality Slide Track and Sturdy Steel Frame Offer Stable Support For **Users During Rowing**
- Large Foot Pedals With Adjustable Straps For Easy Foot Adjustment
- Front-mounted Transport Wheels For Easy Transportation And Storage

Computer_



- Single Extra Large Blue Backlit 5" LCD Displays Time, Distance, Calories Burned, Count, RPM, Watts, Pulse (Heart Rate), Pulse Recovery, And Tension Levels
- 3 Computer Workout Goal Settings: Time, Distance, And Calories Burned
- Programs: 1 Manual Program. 10 Pre-set Programs. 4 Heart Rate Control Programs, 5 Customizable Programs And 1 Watt Control Program (WATT PRO)
- The Monitor's Angle Can Be Adjusted
- Built-in Tablet / Smartphone Holder
- Optional: Heart Rate Monitor Chest Belt Virtual Rowing: Kinomap App









Shipping:

• 40' Q'TY: 468 Units

• FOB Port: Xiamen, China • Net Weight: 19 kgs

- Single Large LCD Display With Three Buttons: Mode, Set. And Reset
- Computer Functions: Scan, Time, Distance, Calories Burned, Count, And Total Count
- 4 Computer Workout Goal Settings: Time, Distance, Calories Burned, And Count
- The Angle Of The Monitor Can Be Adjusted For The Most Comfortable Viewing Angle, Accommodating Users Of Varying Heights
- Built-in Tablet / Smartphone Holder
- Optional: Virtual Rowing: Kinomap App







DARIUS Water Resistance Magnetic Rowing Machine

Product Size:

- Set Up Dimension: L x W x H (cm): 198.5 x 51 x 88.5
- Fold Up Dimension: L x W x H (cm): 88.5 x 51 x 198.5

Features:

- This Water Resistance Rowing Machine Features A Unique Design With A 45-degree Angled Water Tank. This Design Increases The Range Of Resistance Compared To Others In A Flat Position
- Full Body Low Impact Workout Targets Forearms, Biceps, Triceps, Shoulders, Legs, Thighs And More The Resistance Levels (1-6) Of This Water Rowing Machine Can Be Adjusted With Included Siphon
- Pump And Funnel
- Water Resistance For An Easy Or More Challenging Workout
- Long Handlebar Provides Comfortable Grips For Each Stroke
 Large Ergonomic Seat Cushion Provides Extra Comfort For A Long Session Workout
- Seat With Rollers For Smooth Rowing Strokes
- Quiet Durable Nylon Rowing Belt Allows You To Watch TV Or Listen To Music While Exercising
- 6 Adjustable Levels Foot Pedals With Adjustable Straps Fit Any Size Foot
- Stand Up Easily For Storage While Not In Use
- Rear Adjustable Levelers For Uneven Floors
- The Maximum Weight Capacity For This Product Is 150 kg

Construction:

- The High Quality Iron Slide Rail And Main Frame Of The Rowing Machine Firmly Support And Offer Sturdiness For The Users While Rowing
- Built-In Transport Wheels For Easy Transport And Storage

- **Shipping:** 40' Q'TY: 120 Units
- FOB Port: Xiamen, China
- Net Weight: 31.8 kgs

ITEM # 30110

WATER RESISTANCE ROWING MACHINE

Product Size:

- Set Up Dimension: L x W x H (cm): 203.5 x 52 x 114
- Fold Up Dimension: L x W x H (cm): 94 x 52 x 195

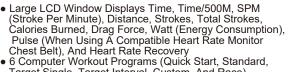
Features:

- Full Body Low Impact Workout Targets Forearms, Biceps, Triceps, Shoulders, Legs, Thighs And More With Additional Exercises
- Long Handlebar Provides Comfortable Grips For Workout Exercises
- Water Resistance For An Easy Or More Challenging Workout
- The Resistance Level Of This Water Rowing Machine Is Based On Water Capacity And Rowing Speed
- Large Ergonomic Seat Cushion Provides Extra Comfort For A Long Session Workout And The Seat Can Be Locked In Position By A Knob
- Ultra-quiet Durable Nylon Rowing Belt Allows You To Watch TV Or Listen To Music While Exercising
- The Maximum Weight Capacity For This Product Is 130 kg
- Adjustable Rear Floor Stabilizers Prevent Rocking To Ensure A Smooth Rowing Experience
- Large Foot Pedals With Adjustable Straps For Easy Foot Strap Adjustment
- Built-in Transport Wheels For Easy Transport
- Easy Fold For Storage While Not In Use

Shipping:

- 40' Q'TY: 218 Units • FOB Port: Xiamen, China
- Net Weight: 31 kgs

Computer .



- Target Single, Target Interval, Custom, And Race)
 4 Customizable HIIT (High-Intensity Interval Training)
 Intervals For HIIT Workout
- The Angle Of The Monitor Can Be Adjusted To The Most Comfortable Angle To Read The Display For The Users With Different Height
- Virtual Row: KinoMap
- Optional: Heart Rate Monitor Chest Belt (Suitable For All Fitness Devices With A Wireless 5K Hz Receive)





- Mobile Device Holder Included
- Optional: Virtual Row: KinoMap













AIR MAGNETIC ROWER

Product Size:

Set Up Dimension: L x W x H (cm): 183 x 58 x 69
Fold Up Dimension: L x W x H (cm): 80 x 58 x 122

Features:

- Full Body Low Impact Workout Targets Forearms, Biceps, Triceps, Shoulders, Legs, Thighs and More With Additional Exercises
- Long 58cm Foam Handlebar Provides Comfortable Grips for Different Workout Exercises
- 14 Level Fan and Magnetic Tension Resistance for An Easy or More Challenging Workout
- Large Contoured Cushion Seat Provides Extra Comfort for a Long Session Workout
- Ultra-Quiet Durable Nylon Rowing Belt Allows You to Watch TV or Listen to Music While Exercising
- Ball-Bearing Rollers for Smooth Rowing Strokes
- The Maximum Weight Capacity for This Product is 110 kg
- Recommended user Height 145cm 193cm
- Adjustable Large Anti-Slip Foot Pedals with Adjustable Straps Fits any Size Foot
- Pivoting Foot Pedals Allows for Large Range of Motion Transport Wheels for Easy Relocation or To Storage
- Smart Phone Holder Included
- Folds Easily for Storage While Not In Use

Shipping:

40' Q'TY: 316 UnitsFOB Port: Xiamen, China

Net Weight: 20 kgs

ITEM # 30680

MAGNETIC ROWER

Product Size:

- Set Up Dimension: L x W x H (cm): 150 x 53 x 44
- Fold Up Dimension: L x W x H (cm): 45 x53 x 150

Features:

- Magnetic Tension Rower
- Extra Long Handle
- Smooth Sliding Aluminum Track
- Easy Foldable for Storage and Space Saving
- Adjustable Strap and Non-Slip Foot Pedals

Drive/Tension System:

- 5 kgs Cast Iron flywheel Magnetic Tension System
- 8-Level Tension Control Knob

Construction:

- Comfortable PU Seat
- PU Wheels with Bearing System Sliding on Aluminum Track

Shipping:

- 20'/40'/40'HQ Q'ty: 227 / 457 / 462 Units
- FOB Port: Shanghai, China
- Net Weight: 19.3 kgs



- Large LCD Window Displays Strokes, Time, Calories, SPM (Stroke Per Minute), Meters, Split and Watts
- Setting Workout Goals



- Single LCD Extra Large Display with One Button
- Functions: Scan, Time, Count, Total Count,
 Calorie and Count / Min



DUNAS MAGNETIC ROWER

Product Size:

Set Up Dimension: L x W x H (cm): 224 x 56 x 56
 Fold Up Dimension: L x W x H (cm): 90 x 56 x 135

Features:

- Full Body Low Impact Workout Targets Forearms, Biceps, Triceps, Shoulders, Legs, Thighs and More with Additional Exercises
- Patent Pending Front Stabilizer Foot Pads Allows for Additional Exercises Such as Curls, Upright Rows, Bent Over Rows, Front Raises, Shrugs, Triceps Extensions, Standing Shoulder Presses and More
- Large Contoured Cushion Seat Provides Extra Comfort For a Long Session Workout
- Long Foam Handlebar Provides Comfortable Grips for Different Workout Exercises
- Large Anti-Slip Foot Pedals with Adjustable Strap Rings for Easy Foot Strap Adjustment
- Ultra-Quiet Durable Nylon Rowing Belt Allows You to Watch TV or Listen to Music While Exercising
- 14-Level Tension Control Knob
- Ball-Bearing Rollers for Smooth Rowing Strokes
- The Maximum Weight Capacity for This Product is 110 kg
- Recommended User Height 145cm 193cm
- Pivoting Foot Pedals Allows for Large Range of Motion
- Smart Phone Holder Included
- Folds Easily For Storage While Not In Use
- Transportation Wheels For Easy Relocation or to Storage

ITEM # 30605

AIR MAG ROWER ML

Product Size:

Set Up Dimension: L x W x H (cm): 250 x 38.5 x 99
 Fold Up Dimension: L x W x H (cm): 129 x 38.5 x 175

Features:

- Magnetic Tension Rower
- Smooth Sliding Aluminum Track
- Extra Long Handle, Folds for Easy Storage and Space Saving
- Large Non-Slip Foot Pedals
- 7-Level Pedal Size Adjustment with Free Moving Angle
- Easy Lock Spring Knob to Lock the Rail in Set Up & Folding Position for Easy Storage & Space Saving

Drive/ Tension System:

- Resistance Powerful Air & Magnetic System
- Hub Industrial Double Sealed Bearings
- Belt Drive with 8-Level Tension Control Knob

Construction:

- Built-in Transport Wheels, Large Rower Seat
- Steel-Arch Middle-Frame for Super Strength and Durability
- Roller Concealed with Bearings

Shipping:

- 40' Q'TY: 140 Units (1 Unit/ 2 Ctns)
- FOB Port: Taichung, Taiwan
- Net Weight: 38 kgs

Computer_



Large 3.5" LCD Displays Count, Time,
 Total Count, Calories Burned,
 Count / min and Scan



- Professional Rower Computer Extra
 Large LCD with/ 8 Split Window Display
- Functions: Scan, Stroke, Total Stroke,
 SPM, Time, Time/500M, Distance, Calories
 and Tempo





Stretch Trainer 3.0

#78302





Lower Back



Shoulders



Hamstrings



L/R Back



Gluteals, Hips



Quadriceps



Inner Thighs, Groin



Quad stretch



Hips, Legs, Back



Calf Stretch



Upper Back



Adductors Stretch

Stretch Trainer 3.0

Product Size:

• Set Up Dimension: L x W x H (cm): 135 x 60 x 122

Features:

• The Stretch Trainer With Ergonomic Design Ensures The Correct Stretching Position

 Unique Cushioned Seat And Knee Pad Design Help Stabilize Your Back During Stretching Movements

• Multiple Handle Positions Provides More Variety Of Stretches

 Multi-Grip Padded Handlebars Allow You To Control The Intensity And Duration Of Each Stretch

• Two Hand And Ankle Straps Provide An Improved Security And Control

This Stretch Trainer Is Equipped With Four Elastic Ropes And Two Handles,
 Which Can Be Used For Abdominal, Arm, And Leg Stretching Training

• Large Adjustable Levelers For Uneven Floors

 11 Essential Stretches To Target Key Muscle Groups: Lower Back, Hamstrings, Gluteal/Hips,Hips/Legs/Back, Inner Thighs/Groin, Upper Back, Shoulders, And Quadriceps

• The Maximum Weight Capacity For This Product Is 130 kg

Construction:

• High Quality Heavy Duty Welded Tube Construction

• Built-in Transport Wheels For Easy Transport And Storage

Shipping:

40' Q'TY: 220 UnitsFOB Port: Xiamen, China

• Net Weight: 29 kgs



Handlebar Straps Provide An Improved Security And Control.



Tighten The Ankle Straps Securely To Avoid Falling From The Stretch Trainer While Doing Leg Stretch.



ITEM # 76500V

Multi Strength Trainer

Product Size:

Set Up Dimension: L x W x H (cm): 72 x 59 x 73
 Fold Up Dimension: L x W x H (cm): 94 x 59 x 24

Features:

• Foldable Multi Strength Trainer

 This Strength Trainer Is Equipped With Two Handles And Two Ankle Straps, Which Can Be Used For Sit-Ups, Abdominal Exercises, And Lower Body Workouts

• 2-Position For Seat Adjustment

 3 Resistance Cable Ropes (Heavy, Medium, And Light Resistance) For Different Workout Demands

• Rear Tube End Cap Levelers For Unstable And Uneven Surfaces

• Can Be Folded For Storage

Construction

 Tubular Steel Frame Construction Provide Secure Stability And Durability

Shipping:

40' Q'TY: 945 UnitsFOB Port: Xiamen, ChinaNet Weight: 10.2 kgs





Folds for Storage

Back Stretch Traction Table

Product Size:

• Set Up Dimension: L x W x H (cm): 160~211 x 59.5 x 43.5

Features:

- The Back Stretch Traction Table Aids In Reducing Back Pain, Decompressing Your Back, Shoulders, Hips, Knees, And Spine
- Stretch Your Back By Turning The Manual Control Wheel With Flip Out Handle For Comfortable And Smooth Decompression
- The Safety Adjustable Ankle Locking System Keeps The Ankle Foam Roller Holders Secure Around Your Ankles During Your Stretch
- The Soft Foam Backrest With A Removable Lumbar Pillow Provides Comfortable Lower Back Support While On Traction
- The Sturdy Main Frame Construction With Non-Skid Foot Pads Provides Secure Stability And Durability
- Built-in Transport Wheels With A Transport Handle For Easy Transport And Storage
- Compact Size Fits Under Most Beds And Is Only 18 cm When Stored
- Stretch Your Back Without Inverting
- Stays Low To The Ground To Avoid Falling
- Adjustable For User Height From 150 To 198 cm

Construction:

 Durable Heavy Duty Steel Construction Frame Supports Up To 136 kg (300 lbs) User Weight

Shipping:

40' Q'TY: 710 UnitsFOB Port: Xiamen, ChinaNet Weight: 13.5 kg

ITEM # 91320

SQUAT N ROW ABS TRAINER

Product Size:

Product Dimensions: L x W x H (cm): 132 x 58 x 97
Folded Dimensions: L x W x H (cm): 160 x 55 x 22

Features:

- Stable Compound Squat Rower Machine Can Not Only Strengthen Your Lower Body, But Also Strengthen Your Shoulders, Arms, And Back
- Four Resistance Cords Can Be Clipped On Or Off The Seat To Suit Any Fitness Level
- Each Black Resistance Cord Provides Approximately 9 kg Of Resistance
- Each Blue Resistance Cord Provides Approximately 6 kg Of Resistance
- When All 4 Resistance Cords Are Being Used, The Maximum Resistance is Approximately 30 kg
- The Soft And Comfortable Handlebars Provide Stability And Safety While Squatting Down
- Two Safety Straps Located On The Handlebars Will Help Ensure The Safe Operation Of The Machine
- The Adjustable Seat Cushion Can Be Adjusted Freely Back And Forth Direction To Your Desired Seated Position
- Two Foot Placement Options
- Smart Phone/Tablet Shelf Included
- Adjustable End Caps For Uneven Floors
- The Foldable Design For Easy Storage
- Recommended For User Height Up To 188 cm
- The Maximum Weight Capacity For This Product Is 100 kg

Construction:

- Tubular Iron Pipes Construction Provide Secure Stability And Durability
- The Large Non-Slip Foot Pedals Make It Easy To Get Your Feet On And Off The Machine

Shipping:

40' Q'TY: 644 UnitsFOB Port: Xiamen, ChinaNet Weight: 16.9 kgs



Stretch Your Back By Turning The Manual Control Wheel With Flip Out Handle For Comfortable And Smooth Decompression.



The Soft Foam Backrest With A Removable Lumbar Pillow Provides Comfortable Lower Back Support While On Traction



The Back Stretch Traction Table Helps Improve Your Posture And Reduce Back Pain By Decompressing Your Back, Shoulders, Hips, Knees, And Spine. Simply Turn The Manual Control Wheel With The Flip Out Handle.



The Adjustable Seat Cushion Can Be Adjusted Freely Back And Forth Direction To Your Desired Seated Position.



Two Safety Straps Located On The Handlebars Will Help Ensure The Safe Operation Of The Machine.



Manual / Motorized Oxy Cycle 2.0 #16065N



ITEM # 16065N

Manual / Motorized Oxy Cycle

Product Size:

• Set Up Dimension: (L x W x H): 50 x 46 x 38 cm

Features:

- The Manual / Motorized Oxy Cycle Will Help Improve Blood Circulation And Strengthen Your Arms Or Legs Muscles
- Can Be Used With Manual / Motorized Tension
- Equipped With Large Non-skid Foot Pedals And One Set Of Soft Sponge Handle Grips For Hand Use
- With Non-slip Mat For Safety And Comfort
- Built-in Carrying Handle For Easy Transport
- The Product Complies With The Requirements For A CE Certification
- Voltage: 110-230 Volt AC

Motor Auto Stop Security Protection:

• For Added Safety, When Using The Exerciser In Passive Mode (With Motor Assistance), The Safety Overload Protection Stops The Cranks Rotation If There Is Excessive Speed Or User Cannot Rotate Freely

Computer:

- Single Large LCD Display Window
- Function: Scan, Time, RPM (Revolution Per Minute), Count, Calories, And Resistance

Also Available With This Product (#16065A):

- The Rotation Function In Motorized Mode (With Motor Assistance) Includes Both Forward And Reverse Rotation
- Wireless Smart Fitness With Workout Apps Available On iOS And Android To Help You Monitor Your Workouts

Drive/Tension System:

- Powerful Motor System With Handheld Controller
- Motorized Drive With Speed Control Knob
- Manual Drive With Adjustable 5-Level Resistance Control Knob

- 40'Q'TY: 920 units (1 unit/box; 2 box/ctn)
- FOB Port: Taichung, Taiwan
- Net Weight: 9 kgs













ITEM # 16075N Magnetic Resistance

Product Size:

• Set Up Dimension: L x W x H (cm): 50 x 46 x 38

- 8-Level Magnetic Resistance Mini Bike
- Built-in Carrying Handle for Easy Transport

Computer:

- Single Large LCD
- Function: Scan, Repetition, Timer, Total Repetition, Distance and Calories

Drive/Tension System:

- 8-Level Resistance Adjustable Knob
- Belt Drive Magnetic System

Shipping:

• 40' Q'TY: 1050 Units • FOB Port: Xiamen, China • Net Weight: 8.5 kgs



Arm Exercise



Leg Exercise



Motorized Oxy Cycle Pro (Forward & Backward)

Product Size:

• Set Up Dimension: L x W x H (cm): 50 x 46 x 38

Features:

- Motorized Oxy Cycle Exerciser
- With Non-Slip Mat for Safety and Comfort
- Built-in Carrying Handle for Easy Transport
- Allows User to Set the Pedals Rotation in a Forward or Reverse Direction

• Turn the Speed Control Knob in a Clockwise Direction to Increase Speed



- Single Large LCD Display Window
- Function: Scan, Reps (Repetitions), Timer, Total Reps,
 Calories and Distance



• Powerful DC Motor System with Speed Control Knob

Shipping:

40' Q'TY: 900 UnitsFOB Port: Xiamen, China

• Net Weight: 7 kgs





Lea Exercise



ITEM # 16067

Motorized Oxy Cycle (Forward & Backward)

Product Size:

• Set Up Dimension: L x W x H (cm): 39 x 42 x 28

Features:

- Light Weight and Takes up Little Space
- Versatility with Forward and Backward Exercise
- For Arm And Leg Exercises

Computer:

- Single Blue Back Light Window with 3 Buttons
- Functions: Speed, Time, Distance, Calories, 6 Modes

Construction:

- DC Motors with Speed and Time Control for Upper and Down
- Durable Steel Frame Construction

Shipping:

40' Q'TY: 1350 UnitsFOB Port: Ningbo, ChinaNet Weight: 4.3 kgs



Gentle AIR SOFT Magnetic Recumbent Bike

Product Size:

• Set Up Dimension: L x W x H (cm): 134~143.5 x 99 x 96

Features:

- The Step-Through Design Allows User Quick Entry And Exit From The Bike
- The Sliding Seat Rail System Is Easily And Quickly Adjustable Using The L-Shaped Knob, Which Allows Users Of Different Heights To Move The Seat Cushion Forward Or Backward
- Recommended For User Height Range Of 150 To 190 cm
- The Front Handles And Rear Handlebars Are Ergonomically Designed For A Comfortable And Secure Grip, Ensuring A Smooth Cycling Experience
- The Hand Pulse Sensors On The Rear Handlebars Enable You To Monitor Your Heart Rate
- The Large "Air Soft" Seat Cushion Features Breathable Fabric That Remains Cool Even After Long Periods Of Use
- The Large Mesh Backrest And Ergonomically Designed Arm Supports With Elbow Rest Pads Help Reduce Back Stress And Provide Maximum Comfort
- Adjustable Leveling End Caps For Uneven Floors
- Maximum Weight Capacity For This Recumbent Bike Is 110 kg

Drive (Tension) System:

- 6 kg Cast Iron Flywheel, Belt Drive
- Magnetic System With 8-Level Tension Knob

Construction:

- The Solid Main Frame Construction For Added Stability
- Built-in Transport Wheels For Easy Moving And Storage
- Large Non-Skid Foot Pedals With Adjustable Straps
- Heavy Duty One Piece Crank System



• 40' Q'TY: 230 Units (1 Unit / 2 Ctns)

• FOB Port: Xiamen, China

• Net Weight: 32.9 kgs

ITEM # 29080

Electric Rehabilitation Exercise Bike

Product Size:

Product Dimensions: L x W x H (cm): 147 x 63 x 122

Features:

- The Handle Grips Are Ergonomically Designed For A Comfortable And Secure Hold, Ensuring A Smooth Arm Exercise Experience
- 10 Different Adjustable Speed Levels For Both Active And Passive Modes, Suitable For Various Users, Improving The Function Of The Cardiovascular System
- The Step-through Design Allows User Quick Entry And Exit From The Bike
- Voltage: 220 Volt (110V Available)
- Dual Independent Motors Allow You To Do Upper And Lower Body Workouts Either One At A Time Or Both At The Same Time
- Can Be Used In Active Or Passive Mode (With Motor Assistance)
- The Rotation Function Includes Both Forward And Reverse Rotation
- The Large Seat Cushion And Backrest Support Your Buttocks And Back, **Providing Maximum Comfort**
- The Sliding Seat Rail System Is Easy And Quick To Adjust With Only A Single Hand While In A Seated Position, Allowing Users Of Different Heights To Move The Seat Cushion Forward Or Backward
- Ergonomic Design Adjustable Handlebar For Easy Entry And Exit
- Recommended For Users With A Height Range Of 150 To 190 cm
- Adjustable Leveling End Caps For Uneven Floors
- Maximum Weight Capacity For This Product Is 120 kg

Construction:

- The Solid Main Frame Construction Adds Stability
- Built-In Transport Wheel For Easy Moving And Storage
- Large Non-Skid Foot Pedals With Adjustable Straps
- Heavy Duty Three Pieces Crank System

Computer



- Single Large LCD Display Window With Two Buttons, Mode / Reset
- The Computer Equipped To Record Scan, Time, Speed, Distance, Calories Burned, Odometer, And Pulse
- Smartphone / Tablet Holder Are Available For Your Convenient
- Optional: Virtual Cycle: Fitshow, Kinomap, And Zwift















Shipping:

• 40' Q'TY: 315 Units • FOB Port: Ningbo, China

• Net Weight: 25 kg



• A Single Large Multi-Function LCD Displays Time, Arm/Leg Exercise, Active/Passive Mode, Speed Level, Forward/Reverse Rotation, And Resistance Level

Mini Magnetic Elliptical Cycle

Product Size:

• Product Dimensions: L x W x H (cm): 58 x 39.5 x 30

Features:

- This Mini Magnetic Elliptical Cycle Is A High-Quality Workout Machine That Allows You To Exercise The Muscles Of Your Lower Body
- The Small Compact Style Allows You To Exercise While ONLY In A SEATED
- Rotation Function Is Forward And Backward Rotation
- Large Non-Slip Foot Pedals To Keep Your Feet Comfortable And Secure
- The Mini Magnetic Elliptical Cycle Has A Built-In Carry Handle For Easy
- This Fitness Machine Is Perfect For The Office And Home
- Smartphone / Tablet Holder Are Available For Your Convenient
- The Maximum Weight Capacity For This Product Is 100 kg

Computer:

 Multi-Function LCD Displays Scan, Reps/Min (Repetitions Per Minute), Time, Count, And Calories Burned

Optional:

Virtual Cycle: FIT&HOME, Kinomap, And Zwift

Drive (Tension) System:

- 1.5 kg Cast Iron Flywheel, Belt Drive
- Magnetic System with 8-Level Tension Knob

Shipping:

• 40'Q'TY: 860 Units FOB Port: Xiamen, China • Net Weight: 11.3 Kgs

This Mini Magnetic Elliptical Cycle

Can Be Used Under-Desk For Leg Exercise











The Small Compact Style Allows You To Exercise While In A Seated Position

ITEM # 16510

Mini Magnetic Elliptical Cycle

Product Size:

• Product Dimensions: L x W x H (cm): 58 x 39.5 x 30

Features:

- This Mini Magnetic Elliptical Cycle Is A High-Quality Workout Machine That Allows You To Exercise The Muscles Of Your Lower Body
- The Small Compact Style Allows You To Exercise While ONLY In A SEATED Position
- Voltage: 220 Volt (110V Available)
- Rotation Function Is Forward And Backward Rotation
- Large Non-Slip Foot Pedals To Keep Your Feet Comfortable And Secure
- The Mini Magnetic Elliptical Cycle Has A Built-In Carry Handle For Easy Portability
- This Fitness Machine Is Perfect For The Office And Home
- Smartphone / Tablet Holder Are Available For Your Convenient
- The Maximum Weight Capacity For This Product Is 100 kg

Computer:

• 3 Computer Workout Goal Settings: Time, Distance, And Calories Burned

• Multi-Function LCD Display Control Knob Displays Scan, Time, Distance, Watts, RPM (Revolutions Per Minute), Speed, Calories Burned, Resistance Level, And Heart Rate

Optional:

- This Mini Magnetic Elliptical Cycle Can Monitor A User's Heart Rate Using A Heart Rate Monitor Chest Belt
- Virtual Cycle: FIT&HOME, Kinomap, And Zwift

Drive (Tension) System:

- 1.5 kg Cast Iron Flywheel, Belt Drive
- 16 Different Adjustable Resistance Levels For Different People Use, Improve The Function Of Cardiovascular System

Shipping:

• 40'Q'TY: 860 Units • FOB Port: Xiamen, China • Net Weight: 11.5 Kgs













INVERT EASE INVERSION TABLE

#75304



INVERT EASE InversionTable

Product Size:

• Set Up Dimension: L x W x H (cm): 142 x 74.5 x 143.5

Features:

- Easy Reach, Quick-Release Ergonomically molded Ankle Lock System (Patented)
- Non-Skid Floor Stabilizers Provide Extra Stability
- Durable Steel Construction, Scratch-Resistant Power Frame
- Foam Backrest With Comfortable Curvy Wave Foam Provides .
 For Extra Comfort.
- Break Pad Locking System (patent pending) Allows The User
 To Lock At Any Invert Position
- Adjustable for User Height from 145 to 200 cm
- Support Up to 160kgs (350lbs) User Weight

Shipping:

• 40'Q'TY: 226 units

• FOB Port: Xiamen, China



ITEM # 75303

INVERT EASE InversionTable

Product Size:

• Set Up Dimension: L x W x H (cm): 140 x 83 x 145.5

Features:

- Easy Reach; Quick-Release Ergonomically Molded Ankle Lock System (Patented)
- Non-Skid Floor Stabilizers Provide Extra Stability
- Durable Steel Construction, Scratch-Resistant Power Frame
- Foam Backrest With Comfortable Curvy Wave Foam Provides for Extra Comfort
- Break Pad Locking System (patent pending) Allows The User To Lock At Any Invert Position
- Adjustable for User Height from 145 to 200 cm
- Support Up to 160kgs (350lbs) User Weight
- "Super Side Holder" Can Store Cell Phones, Eye Glasses, Wallets, Coins, Watches and Other Articles

Shipping:

• 40'Q'TY: 224 units

• FOB Port: Xiamen, China

• Net Weight: 34 Kgs





Foam Backrest with Curvy Wave Foam Provides for Extra Comfort



Adjustable Boom is Held Securely by Both Two Knobs



Frame is Held Securely by Lock Pin



"Quick Release Ankle Lock System" Handle to Lock Your Feet Securely



"Quick Release Ankle Lock System" Handle to Lock Your Feet Securely



Option:
The AIRSOFT Ankle Holders
Is An Optional Accessory

ICOMFORT Inversion Table

Product Size:

• Set Up Dimension: L x W x H (cm): 146 x 73 x 146.5

Features:

- Easy Reach; Quick-Release Ergonomically Molded Ankle Lock System (Patented)
- Non-Skid Floor Stabilizers Provide Extra Stability
- Durable Steel Construction, Scratch-Resistant Power Frame
- Foam Backrest With Comfortable Curvy Wave Foam Provides for Extra Comfort
- Adjustable for User Height from 145 to 200 cm
- Support Up to 160kgs (350lbs) User Weight

Shipping:

40' Q'TY: 224 UnitsFOB Port: Xiamen, ChinaNet Weight: 31.4 kgs

Folds for storage

ITEM # 75307

ICOMFORT EASE Inversion Table

Product Size:

• Set Up Dimension: L x W x H (cm): 142 x 74.5 x 143.5

Features:

- Easy Reach, Quick-Release Ergonomically Molded Ankle Lock System (Patented)
- Non-Skid Floor Stabilizers Provide Extra Stability
- Durable Steel Construction, Scratch-Resistant Power Frame
- Foam Backrest With Comfortable Curvy Wave Foam Provides for Extra Comfort
- Adjustable for User Height from 145 to 200 cm
- Support Up to 160kgs (350lbs) User Weight

Shipping:

40' Q'TY: 226 UnitsFOB Port: Xiamen, ChinaNet Weight: 32 kgs





Foam Backrest with Curvy Wave Foam Provides for Extra Comfort



Adjustable Boom is Held Securely by Both Two Knobs



Frame is Held Securely by Lock Pin



"Quick Release Ankle Lock System" Handle to Lock Your Feet Securely



"Quick Release Ankle Lock System" Handle to Lock Your Feet Securely

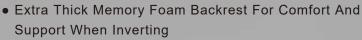
INVERSION TABLE

Product Size:

Set Up Dimension: L x W x H (cm): 192 x 81 x 125.5
 Folded Dimensions: L x W x H (cm): 81 x 68.5 x 188

Features:

- Extra Wide Tubular Steel Frame Construction Supports
 Up To 159 kg (350 lbs) User Weight
- Adjustable For User Height From 145 To 198 cm
- Auto Form Fitting, Patent Pending AIRSOFT Ankle Holders
 For Unmatched Comfort While Inverting
- Easy Reach Adjustable Ratchet Ankle Locking System
 That Keeps the Ankle Holders Secure Around Your Ankles
 While Inverting
- Uses Ankle Cushion Technology Providing Extra
 Cushioning And Comfort To Your Ankles By Eliminating
 Heavy Pressure On Your Ankles While Inverting



 Removable Lumbar Pillow Provides Comfortable Lower Back Support While Inverting

 Big Handlebars For Easy Return To The Upright Position

 Adjustable Safety Tether Strap Controls The Maximum Angle Of Inversion

• Full 180 Degrees Vertical Inversion

Folds for Storage

Shipping:

• 40' Q'TY: 297 Units

• FOB Port : Xiamen, China

• Net Weight: 33.5 kgs



Folds for storage



Removable Lumbar Pillow Provides Comfortable



Safety Ankle Locking System to Lock your Ankles Securely and Comfortably



Adjustable Boom is Held By Spring Knob



INVERSION TABLE

Product Size:

• Set Up Dimension: L x W x H (cm): 122 x 62 x 155

- Safety Handles for Easy Body Return
- Safety Vinyl Side Covers
- Non-Skid Floor Stabilizers Provide Extra Stability
- Durable Steel Construction, Scratch-Resistant Powder Coated Frame
- Adjustable Safety Tether Strap Controls the Maximum Angle of Inversion
- Ergonomically Molded Ankle Cushions Hold Your Ankle Securely and Comfortably
- Support 300 lbs

Benefit:

- Helps Reduce Back Stress by Relieving Pressure on Vertebrae Discs and Ligaments
- Reduce Fatigue, Stress and Relax Your Body
- Stimulates Circulation of Blood to Relieve Stiff Muscles
- Helps Reduce the Effect of Aging Due to Gravity
- Increase Body Flexibility to Improve Athletic Performance

Construction:

• Durable Steel Construction, Scratch-Resistant Chrome Frame



ITEM # 75118A

INVERSION TABLE

Product Size:

• Set Up Dimension: L x W x H (cm): 155.5 x 66 x 147

- Adjustable For User Height From 145 To 198 cm
- Safety Ankle Locking System That Keeps The Ankle Holders Secure Around Your Ankles While Inverting
- Ergonomically Molded Ankle Holders Hold Your Ankles Securely And Comfortably
- Uses Ankle Cushion Technology Providing Extra Cushioning And Comfort To Your Ankles By Eliminating Heavy Pressure On Your Ankles While Inverting
- Big Handlebars For Easy Return To The Upright Position
- Soft Nylon Backrest For Comfort And Support When Inverting
- Adjustable Safety Tether Strap Allows for Inversion At Maximum Angle
- The Maximum Weight Capacity For This Inversion Table Is 130 kg

Construction:

• Durable Iron Frame Construction

Shipping:

• 40' Q'TY: 436 Units • FOB Port: Xiamen, China • Net Weight: 23 Kgs



INVERSION TABLE

Product Size:

• Set Up Dimension: L x W x H (cm): 125 x 69.5 x 143

Features:

- . Big Side Handles for Easy Inverting
- Non-Skid Floor Stabilizers Provide Extra Stability
- Adjustable Safety Tether Strap Controls the Maximum Angle of Inversion
- Ergonomically Molded Ankle Cushions Hold Your Ankle Securely and Comfortably
- Adjustable for User Height from 147 to 198 cm
- Support Up to 120kgs (275lbs) User Weight

Shipping:

40' Q'TY: 410 UnitsFOB Port: Xiamen, ChinaNet Weight: 25 kgs

Folds For Storage

ITEM # 75102

INVERSION TABLE

Product Size:

• Set Up Dimension: L x W x H (cm): 185 x 69.5 x 142

Features

- Heavy Duty Steel Frame Construction Supports Up to 136 kg (300 lbs) User Weight
- Adjustable for User Height from 145 to 200 cm
- Patent Pending Triple Safety Ankle Locking System Consists of a Primary Ankle Lock, a Twist Lock with Visual Indicator, and an Auto Engaged Safety Lock
- Primary Lock- A Primary Locking Pin That Keeps the Ankle Holders Secure Around Your Ankles While Inverting
- Twist Lock with Visual Indicator- A Second Level of Safety Prevents the Primary Pin From Disengaging During Use. The Visual Indicator Shows You When the Primary Pin is Fully Engaged in the Locked Position
- Auto Engaged Safety Lock The ONLY Inversion Table That Automatically Secures Your Feet When Inverted.
 The Spring Activated and Gravity Assisted Lock Provides a 3rd Layer of Safety So You Can Invert With Confidence
- Ergonomically Molded Ankle Cushions Hold Your Ankles Securely and Comfortably
- Adjustable Headrest for Head Comfort While Inverting
- Removable Lumbar Pillow Provides Comfortable Lower Back Support While Inverting
- Big Foam Covered Handlebars for Easy Return to the Upright Position
- Soft Foam Backrest for Comfort and Support When Inverting
- Adjustable Safety Tether Strap Allows for Inversion At Any Angle
- Folds for Storage



Provides Comfortable

Adjustable Headrest for Head Comfort While Inverting



Adjustable Boom is Held By Spring Kno



Triple Safety Ankle Locking System" to Lock your Ankles Securely and Comfortably

SPINNING BIKE

Product Size:

Set Up Dimension: L x W x H (cm): 132 x 65 x 135.5

- Perfect Home Exercise Equipment
- 14-Level Magnetic Resistance Knob Allows For Precise Resistance Adjustments
- Adjustable Ergonomic Saddle In Both Vertical And Horizontal Directions For Comfortable Seating Position
- Multi-Grip Handlebar With Adjustable Height Smart Phone/Tablet Shelf And Water Bottle Holder Included
- Adjustable Leveling End Caps For Uneven Floors
 Recommended For User Height Range Of 150 To 195 cm
- Maximum User Weight: 130 kg

Drive/ Tension System:

- 8 kg Flywheel And Belt Drive For Smooth Quite Operation
- Magnetic Braking System With Quick Emergency Stops

Construction:

- The Bike Is Constructed Of High Quality Metal Tube For Strength And Durability
- Built-in Transport Wheels For Easy Transport And Storage
- Heavy Duty Three Pieces Crank System
- Large Foot Pedals And Adjustable Feet Covers With Straps Will Prevent Feet Slip From Pedals While Pedaling

Optional:

Virtual Cycling: Zwift And KinoMap











ITEM # 27100

SPINNING BIKE

Product Size:

• Product Dimensions: L x W x H (cm): 110 x 50.5 x 136

- Perfect Home Exercise Equipment For Room Of Any Size
- 16 Levels Magnetic Tension Knob For An Easy Or More Challenging Workout
- Foam Grip Handlebar With Adjustable Height
- Hand Pulse Sensors On The Handlebar To Monitor Your **Heart Rate**
- Adjustable Seat In Both Vertical And Horizontal Directions For Comfortable Seating Position
- Adjustable Levelers For Unstable And Uneven Surfaces
- Recommended For User Height Range Of 150 To 195 cm
 Tablet Holder Are Available For Your Convenient
- The Maximum Weight Capacity For This Product Is 130 kg

Drive/ Tension System:

- 6 kg Flywheel And Belt Drive For Smooth Quite Operation
- Brake Lever For Quick Emergency Stops

Construction:

- The Bike Is Constructed Of High Quality Metal Tube For Strength And Durability
- Front-Mounted Transport Wheels For Easy Moving And Storage
- Heavy Duty Three Pieces Crank System
 Large Foot Pedals And Adjustable Feet Covers With Straps Will Prevent Feet Slip From Pedals While Pedaling



Computer :



- Single Large LCD Display Window With Three Buttons, Mode / Set / Reset
- Computer Functions: Scan, Time, Speed, Distance, Calories, Odometer And Heart Rate (Pulse)
- 3 Computer Workout Goal Settings: Time, Distance, And Calories Burned
- Built-In Smart Phone / Tablet Holder Included



Innovative Computer Console Shape with Mobile Device Holder

RUN ACTIVE SPINNING BIKE

Product Size:

• Set Up Dimension: L x W x H (cm): 105 x 48 x 112

- Sturdy Base That Can Support Any Cyclist Up to 100 kg
- Easily Adjust This Exercise Equipment to Meet Preferences and Needs
- Perfect Home Exercise Equipment for Room of Any Size
- Adjustable Saddle in Height / Back & Forth
- Adjustable Handlebar in Height
- Built-in Tablet / Smart Phone Shelf
- Smooth, Quiet, Durable, Compact and Comfort

Drive/ Tension System:

- 13 kgs Flywheel, Belt Drive
- Brake Pad Breaking System to Increase Resistance
- Emergent Brake System

Construction:

- Built-in Transport Wheels
- Heavy Duty 3 Pieces Crank System
- Non-Slip Pedals with Adjustable Straps

ITEM # 27214

RUN ACTIVE SPINNING BIKE

Product Size:

• Set Up Dimension: L x W x H (cm): 105 x 48 x 112

- Perfect Home Exercise Equipment For Room Of Any Size
- Easily Adjust This Exercise Equipment to Meet Preferences and Needs
- Handlebar With Adjustable Height
- Hand Pulse Sensors On The Handlebar To Monitor Your **Heart Rate**
- Adjustable Seat In Both Vertical And Horizontal Directions For Comfortable Seating Position
- Adjustable Levelers For Unstable And Uneven Surfaces
- The Maximum Weight Capacity For This Product Is 100 kg
- Recommended For User Height Range Of 150 To 185 cm
- Smart Phone Holder Is Available For Your Convenient

Drive/ Tension System:

- 13 kg Flywheel And Belt Drive For Smooth Quite Operation
- Resistance Knob Allows For Precise Resistance Adjustments And Quick Emergency Stops

Construction:

- The Bike Is Constructed Of High Quality Metal Tube For Strength And Durability
- Front-Mounted Transport Wheels For Easy Moving And Storage
- Heavy Duty Three Pieces Crank System
- Large Foot Pedals And Adjustable Feet Covers With Straps Will Prevent Feet Slip From Pedals While Pedaling



Shipping:

• 40' Q'TY: 305 Units • FOB Port: Ningbo, China Net Weight: 33 kgs

Computer_



- Single LCD Display Window With One Button
- Computer Functions: Scan, Time, Speed, Distance, Calories, And Pulse

SPINNING BIKE

Product Size:

• Set Up Dimension: L x W x H (cm): 122 x 51 x 119

Features:

- Sturdy Base That Can Support Any Cyclist Up To 130 kg
- Recommended For User Height Range Of 155 To 195 cm
- Perfect Home Exercise Equipment For Room Of Any Size
- Adjustable Saddle In Both Vertical And Horizontal Directions For Comfortable Seating Position
- Multi Grip Position Handlebar With Adjustable Height
- Easily Adjust This Exercise Equipment To Meet Preferences And Needs
- Resistance Knob Allows For Precise Resistance Adjustments And Quick Emergency Stops

Drive/ Tension System:

• 20 kg Flywheel, Belt Drive

Construction:

- Front-Mounted Transport Wheels For Easy Moving And Storage
- Heavy Duty Three Pieces Crank System
- Large Non-Skid Foot Pedals With Adjustable Straps

- Shipping:
 40' Q'TY: 218 Units
- FOB Port: Ningbo, China
- Net Weight: 60 kgs



ITEM # 27768

SPINNING BIKE

Product Size:

• Set Up Dimension: L x W x H (cm): 125 x 54 x 115

Features:

- Adjustable Saddle in Height Back & Forth
- Adjustable Handlebar in Height / Back & Forth

Drive/ Tension System:

- 18 kgs Flywheel, Chain Drive
- Brake Pad Breaking System to Increase Resistance
- Emergent Brake System

Construction:

- Built-in Transport Wheels
- Heavy Duty 3 Pieces Crank System
- Non-Slip Pedals with Adjustable Straps

Shipping:

• 40' Q'TY: 252 Units • FOB Port: Xiamen, China

• Net Weight: 44 kgs



Computer _



- LCD Monitor Displays Scan, Time, Speed, Distance, Odometer And Calories Burned
- 3 Monitor Workout Goal Settings: Time, Distance And Calories Burned



- 3.4" Single LCD Display w/ Hand Pulse
- Function: Scan, Time, Speed, Distance, Calories, Pulse and RPM

RUN ACTIVE SPINNING BIKE

Product Size:

• Set Up Dimension: L x W x H (cm): 107 x 51 x 115

Features:

- Sturdy Base That Can Support Any Cyclist Up To 100 kg
- Recommended For User Height Range Of 155 To 195 cm
- Easily Adjust This Exercise Equipment To Meet Preferences And Needs
- Perfect Home Exercise Equipment For Room Of Any Size
- Adjustable Saddle In Both Vertical And Horizontal Directions For Comfortable Seating Position
- Stationary Foam Grip Handlebar
- Resistance Knob Allows For Precise Resistance Adjustments And Quick Emergency Stops

Drive/ Tension System:

• 10 kg Flywheel, Chain Drive

Construction:

- Front-Mounted Transport Wheels For Easy Moving And Storage
- Heavy Duty One Piece Crank System
- Large Foot Pedals And Adjustable Feet Covers With Straps Will Prevent Feet Slip From Pedals While Pedaling

Shipping:

- 40' Q'TY: 378 Units
- FOB Port: Xiamen, China
- Net Weight: 27.5 kgs

ITEM # 27014

RUN ACTIVE SPINNING BIKE

Product Size:

• Set Up Dimension: L x W x H (cm): 107 x 51 x 115

Features:

- Sturdy Base That Can Support Any Cyclist Up To 125 kg
- Recommended For User Height Range Of 155 To 195 cm
- Easily Adjust This Exercise Equipment To Meet Preferences And Needs
- Perfect Home Exercise Equipment For Room Of Any Size
- Adjustable Saddle In Both Vertical And Horizontal Directions For Comfortable Seating Position
- Foam Grip Handlebar With Adjustable Height
- Resistance Knob Allows For Precise Resistance Adjustments 40' Q'TY: 328 Units And Quick Emergency Stops

Drive/ Tension System:

• 13 kg Flywheel, Chain Drive

Construction:

- Front-Mounted Transport Wheels For Easy Moving And Storage
- Heavy Duty Three Pieces Crank System
- Large Foot Pedals And Adjustable Feet Covers With Straps Will Prevent Feet Slip From Pedals While Pedaling

Shipping:

- FOB Port: Xiamen, China
- Net Weight: 32 kgs

ITEM # 27017

RUN ACTIVE SPINNING BIKE

Product Size:

• Set Up Dimension: L x W x H (cm): 107 x 51 x 115

- Sturdy Base That Can Support Any Cyclist Up To 125 kg
- Recommended For User Height Range Of 155 To 195 cm
- Easily Adjust This Exercise Equipment To Meet Preferences And Needs
- Perfect Home Exercise Equipment For Room Of Any Size
- Adjustable Saddle In Both Vertical And Horizontal Directions For Comfortable Seating Position
- Foam Grip Handlebar With Adjustable Height
- Resistance Knob Allows For Precise Resistance Adjustments 40' Q'TY: 324 Units And Quick Emergency Stops
- Water Bottle With Holder
- Adjustable Leveling Feet For Unstable And Uneven Surfaces

Drive/ Tension System:

• 15 kg Flywheel, Chain Drive

Construction:

- Front-Mounted Transport Wheels For Easy Moving And Storage
- Heavy Duty Three Pieces Crank System
- Large Foot Pedals And Adjustable Feet Covers With Straps Will Prevent Feet Slip From Pedals While Pedaling

Shipping:

- FOB Port: Xiamen, China
- Net Weight: 35.5 kgs



Computer



• LCD Monitor Displays Scan, Time, Speed, Distance And Calories Burned

SPINNING BIKE

Product Size:

Set Up Dimension:LxWxH (cm):120 x 50 x 120

Features:

- Sturdy Base That Can Support Any Cyclist Up to 120 kg
- Recommended for User Height Range of 155 to 185 cm
- Easily Adjust This Exercise Equipment to Meet Preferences and Needs
- Perfect Home Exercise Equipment for Room of Any Size
- Adjustable Saddle in Height / Back & Forth
- Adjustable Handlebar in Height
- Water Bottle with Holder
- Smooth, Quiet, Durable, Compact and Comfort

Computer:

- Single Large LCD Display Window with Hand Pulse
- Functions: Scan, Time, Speed, Distance, Calories, Pulse and Pulse Recovery

Drive/ Tension System:

- 18 kg Flywheel, Belt Drive
- Brake Pad Breaking System to Increase Resistance
- Emergent Brake System

Construction:

- Built-in Transport Wheels
- Heavy Duty three Pieces Crank System
- Non-Slip Pedals with Adjustable Straps

Shipping:

- 40' Q'TY: 310 Units
- FOB Port: Ningbo, China
- Net Weight: 41 kg





MENTOR II Magnetic Treadmill

Product Size:

• Set Up Dimension: L x W x H (cm): 141 x 66 x 131 • Fold Up Dimension: L x W x H (cm): 52 x 66 x 148

Features:

- Magnetic Tension Treadmill with Hand Pulse
- Smooth, Quiet, Durable, Compact and Comfort
- Running Surface: 120cm L x 36cm W

Computer:

- Touch Panel; One Extra Large LCD Display
- Display function: Scan, Time, Speed, Distance, Total, Calorie and Hand Pulse

Drive/ Tension System:

- 6 kgs Cast Iron Dual Flywheel
- 8-Level Tension Knob to Adjust Resistance

Construction:

• Built-in Transport Wheels • Manual Fold for Easy Transport and Storage Manual 2-Level Incline

Shipping:

• FOB Port: Xiamen, China

